



UNIVERSITÀ  
DEGLI STUDI  
DI UDINE

## Università degli studi di Udine

### Concepts in K-9 computer science education

*Original*

*Availability:*

This version is available <http://hdl.handle.net/11390/1082971> since 2021-03-23T16:55:18Z

*Publisher:*

Association for Computing Machinery, Inc

*Published*

DOI:10.1145/2858796.2858800

*Terms of use:*

The institutional repository of the University of Udine (<http://air.uniud.it>) is provided by ARIC services. The aim is to enable open access to all the world.

*Publisher copyright*

(Article begins on next page)

# Concepts in K–9 Computer Science Education

Erik Barendsen  
Radboud University Nijmegen  
Nijmegen, Netherlands  
e.barendsen@cs.ru.nl

Natasa Grgurina  
University of Groningen  
Groningen, Netherlands  
n.grgurina@rug.nl

Sue Sentance  
Kings College  
London, UK  
sue.sentance@kcl.ac.uk

Linda Mannila  
Åbo Akademi University  
Turku, Finland  
linda.mannila@abo.fi

Cruz Izu  
University of Adelaide  
Adelaide, Australia  
cruz@cs.adelaide.edu.au

Amber Settle  
DePaul University  
Chicago, USA  
asettle@cdm.depaul.edu

Barbara Demo  
University of Turin  
Turin, Italy  
barbara@di.unito.it

Claudio Mirolo  
University of Udine  
Udine, Italy  
claudio.mirolo@uniud.it

Gabrielė Stupurienė  
Vilnius University  
Vilnius, Lithuania  
gabriele.stupuriene@mii.vu.lt

## ABSTRACT

This exploratory study focuses on key concepts and their assessment in K–9 computer science education. After reviewing the state of affairs with respect to CS in K–9 education in seven countries, we analyzed the key concepts in local curriculum documents and guidelines, and interviewed K–9 teachers in two countries about their teaching and assessment practices. Moreover, we investigated the ‘task based assessment’ approach of the international Bebras competition by classifying the conceptual content and question structure of Bebras tasks spanning five years. Our results show a variety in broadness and focus in curriculum documents, with the notion of algorithm as a significant common concept. Teachers’ practice appears to vary, depending on their respective backgrounds. Informal assessment practices are predominant, especially in the case of younger students. In the Bebras tasks, algorithms and data representation were found to be the main concept categories. The question structure follows specific patterns, but the relative frequencies of the patterns employed in the tasks vary over the years. Our analysis methods appear to be interesting in themselves, and the results of our study give rise to suggestions for follow-up studies.

## 1. INTRODUCTION

Computer science (CS) is no longer a subject area only relevant for a narrow group of professionals, but rather is a vital part of general education that should be available to all children and youth. CS “develops students’ computational and critical thinking skills and shows them how to create, not simply use, new technologies. This fundamental

knowledge is needed to prepare students for the 21st century, regardless of their ultimate field of study or occupation.”<sup>1</sup> Nevertheless, whereas digital literacy is considered a natural component of K–9 education, the extent to which key concepts of CS are included varies greatly, ranging from CS being a compulsory or elective subject to not being covered at all.

The aim of this report is to contribute to the discussion on what CS at K–9 level can entail, and guide teachers, teacher educators, and curriculum developers in making informed decisions with regard to teaching and assessing CS knowledge and competencies for this particular range of school levels, characterized by critical developments of pupils’ cognitive abilities.

We will address the CS concepts themselves, but also their assessment. We will approach these themes from three perspectives: curriculum standards, teachers’ practice and international competitions. In Section 2 we will explore these perspectives. In Section 3 we will review a collection of curriculum documents, viz. national curricula, standards and guidelines. The analytic part of our research focuses on concepts and assessment in curriculum documents, teachers’ practice, and Bebras tasks. Our research questions are formulated in Section 4. Section 5 describes our method. The results are organized according to the data sources: see sections 6, 7, and 8. The final section 9 contains our conclusions a discussion.

## 2. BACKGROUND

### Computing and Computational Thinking

The first ACM model curriculum for K–12 CS was presented in 1993 and updated in 2003 [83]. The latter states that K–12 curricula should include “programming, hardware design, networks, graphics, databases and information retrieval, computer security, software design, programming languages, logic, programming paradigms, translation between levels of abstraction, artificial intelligence, the limits

Pre-print of the paper (accepted manuscript) for the institutional repository and not for redistribution. See terms of the ACM Copyright Transfer Agreement.

ITiCSE 2015 Vilnius, Lithuania – Published article:  
<https://doi.org/10.1145/2858796.2858800>

<sup>1</sup>Why K-12 computer science? on [code.org](http://code.org) and [computinginthecore.org](http://computinginthecore.org)

of computation [...], applications in information technology and information systems, and social issues.”

More recently, the Computer Science Teachers Association (CSTA) in the U.S. has developed the CSTA K–12 CS Standards [74]. These standards contain five strands: Computational thinking, Collaboration, Computing Practice and Programming, Computers and Communication Devices, and Community, Global and Ethical Impacts. The Exploring CS model curriculum [41] covers six areas: Human-Computer Interaction, Problem Solving, Web Design, Introduction to Programming, Computing and Data Analysis, and Robotics.

In addition to these recommended curricula, CS has been introduced in official national curricula in several countries. Nevertheless, although there are several commonalities in the recommended and required curricula, there is still no consensus with regard to what teaching CS in K–12 means.

A recent trend is an increased focus on the role and nature of CS at K–12 level. Initiatives such as *code.org*, *Hour of Code* and *Europe Codeweek* are promoting CS and programming among educators, parents, and students. Individual persons and large industries engage in active discussions acknowledging the importance of guaranteeing basic knowledge in CS for everyone. But if we are to teach CS in K–9, the question arises what exactly should be taught. After all, CS is a multifaceted field involving several dimensions in terms of concepts, capabilities and skills. A few proposals have been made to characterize suitable concept matter, e.g., by the organizations CAS and CSTA.

The extent to which programming may be beneficial to develop general problem-solving skills is still subject to debate, see, e.g., [68, 56]. Feurzeig et al. argue, for instance, that the need for rigorous thinking can be a reason to introduce programming in schools [32], whereas other authors stress the importance of creativity (e.g., [70]). An additional issue is how to achieve “language independence,” often considered a desirable feature to assess programming competences [80].

If on the one hand several educators agree that programming is crucial for appreciating a computational perspective, a major objection is that it is unsuitable for lower levels of education, as pointed out e.g. in [61]. Nevertheless, programming is implied by all sorts of artifacts, such as board games, visual programming tools, robots and various toy logic devices. Furthermore, even the scope of programming is now broader than it used to be: its practice can be seen as a means of self-expression and social participation [51, 73], a component of a new form of literacy [17, 85], a tool for developing creativity [11], a way for to widen experience and experiment with personal ideas [10], an instrument to foster children’s metacognition [69].

Especially at the earlier school levels, CS ideas can also be introduced in the classroom through *unplugged*, or partly unplugged, approaches. This is in fact the perspective of the *CS Unplugged* project [6], that has then inspired several educators and that we can also find in other project such as *Informatik erLeben* [66] and *Abenteuer Informatik* [38]. As observed by Hu, however, we should be careful since if “the mainstream of computational thinking is thinking about process abstraction, then Jean Piaget’s Stages of Cognitive Development may suggest that this thinking skill cannot be effectively taught until adolescence age” [47].

Overall, a general picture about the state of CS education in several countries is drawn in the special issue of the Transactions on Computing Education: *Perspectives and*

*Visions of Computer Science Education in Primary and Secondary (K–12) Schools*. In particular, according to the editors “there is a convergence towards *computational thinking* as a core idea of the K–12 curricula” and that “*programming* in one form or another, seems to be absolutely necessary for a future oriented CSE” [48] (added emphasis).

Computational thinking (CT) is indeed an interesting perspective for early computing education. This term was introduced by Jeannette Wing [89], who later defined it as those “thought processes involved in formulating problems and their solutions so that the solutions are represented in a form that can be carried out by an information-processing agent” [90], a way of thinking characterized by different layers of abstraction. Although there is not full agreement on how to define CT, a few organizations have tried to come up with a more accurate characterization, notably [34, 35].

The CSTA and ISTE [22, 50] have proposed a definition of CT suitable for use in K–12 education, identifying nine essential concepts: data collection, data analysis, data representation, problem decomposition, abstraction, algorithms, automation, parallelization and simulation. Skills related to these concepts are not limited to CS or computing subjects, but can be practiced and developed within all disciplines, which is crucial for broadening participation. ISTE has also developed an operational definition for CT as a problem-solving process with peculiar features.

Among other contributions coming from educators, Lee et al. [57] identify abstraction, automation and analysis as the key features in order for young pupils to deal with novel problems. They then suggest three possible approaches to introduce CT for the K–8 levels. Moreover, further approaches to infuse CT in early education in the light of learning theories are considered, e.g., in [21, 47] and a broad survey of the CT perspective in the context of K–9 education can be found in [63].

## Approaches to assessment

Valid assessment is a crucial part of successful teaching and learning activities. A major issue, however, is to design assessment instruments that can be validated to actually assess the intended learning outcomes (see, e.g., constructive alignment [8]). In Tew and Guzdial’s words, while “many STEM disciplines have standard validated assessment tools [...], computer science does not have” similar “tools, and practitioners must devise their own instruments each time they want to investigate student learning” [80].

As a matter of fact, assessment practices seem to vary a lot. To this point, most assessment research in CS has focused on programming concepts [28, 64, 80, 88] and, for understandable reasons, mainly on tertiary level. Efforts have ranged from concept inventories [79] to the use of taxonomies [75, 77, 82] and specialized exams. A cognitive assessment method for measuring problem solving and program development skills has been proposed by Deek et al. [29].

Another promising approach can be found in the international Bebras contest ([www.bebbras.org](http://www.bebbras.org)) in which CS concepts are addressed using compact, well designed tasks. An interesting question is how this “tasklet-based assessment” works as well as how it can be applied to a wider range of concepts.

Many K–12 teachers reportedly use projects or practical assignments [43]. This preference fits closely to the epis-

temic view of computer science as an engineering discipline [7]. Such teaching methods clearly cover learning outcomes connected to, e.g., ‘designing’ or ‘programming’.

Students are expected to use relevant concepts in design tasks. There is also strong evidence, however, that the relation between conceptual knowledge and designing is reciprocal. Science pupils who are involved in designing artefacts and are using relevant concepts and ways of scientific reasoning (e.g., from structure to function) would achieve deeper conceptual and technological understanding [27, 36, 55, 86]. In particular, students learn about computing concepts while doing programming assignments, e.g. [65]. It remains unclear, however, how to effectively assess and monitor development of conceptual understanding in practical contexts without disturbing the authentic design setting (by, e.g., letting students do a pencil and paper test).

Real developers constantly analyse and test their intermediate products [16]. Testing such preliminary results and explaining the reasoning steps appear to be crucial for the learning process [5, 53] and are potential starting points for assessment. Some promising exploratory experiments in computer science have been carried out, both based on explanations and justification of intermediate products [44] and on the results themselves [87].

Several assessment instruments are based on the SOLO [9] and (revised) Bloom’s taxonomies [1]. The former considers five levels of understanding: pre-structural, uni-structural, multi-structural, relational and extended abstract. The latter addresses the abilities to remember, understand, apply, analyze, evaluate and create, as well as the knowledge dimensions of factual knowledge, conceptual knowledge, procedural knowledge and metaknowledge. Meerbaum et al. devised an assessment instrument addressed to middle-school students learning to program in Scratch based on the SOLO and Bloom’s taxonomies [65].

The relevance of devising assessment instruments is also pointed out by Werner et al., in that efforts “to engage K–12 students in” computational thinking “are hampered by a lack of definition and assessment tools” [87]. (And among the few attempts in this direction, we can mention the framework in [11].) Moreover, according to Grover and Pea [45], without “attention to assessment,” computational thinking “can have little hope of making its way successfully into any K–12 curriculum.”

## Teacher practice and teacher knowledge

Teachers’ classroom practice is generally believed to be influenced by their knowledge and beliefs, e.g. [15, 67]. The relationship between knowledge and practice appears to be reciprocal: teacher knowledge is developed through an integrative process of action and reflection (cf. [72]).

The notion of *pedagogical content knowledge* (PCK) was introduced by Shulman [76] in order to try to describe the features of the teaching practice in a particular subject matter. In this author’s view PCK is “the knowledge of teachers to help others learn”, including “the ways of representing and formulating the subject that makes it comprehensible to others.”

In the model by [62], four aspects of PCK with respect to a certain topic are distinguished: (a) knowledge about learning goals and objectives connected to the topic, (b) knowledge about students’ understanding of the topic, (c) knowledge about instructional strategies for teaching the topic,

and (d) knowledge about ways to assess students’ understanding of the topic.

Eliciting PCK from teachers is not easy, however, since it tends to be tacit and usually the reasons motivating a particular instructional strategy are not explicitly articulated or shared with colleagues [60]. Several methods have been proposed, including interviews (e.g., [46]), Pedagogical experience Repertoires, PaP-eRs, [59], classroom observations (e.g., [4, 39]) and reflective journals (e.g., [91]).

As pointed out in [80], PCK has mainly been investigated for science education, whereas there are few studies in the fields of computing and ITs. However, a PCK perspective appears to be fruitful to explore the professional knowledge of CS teacher, as demonstrated by a large German project on the teaching of CS in schools [49], as well as by more focused investigations in the areas of programming [71, 2, 31] and UML design [54].

A promising instrument in this respect is the Content Representation (CoRe) format [59], aimed at capturing key ideas within a topic as well as the teachers’ knowledge about each idea. According to the authors, indeed, two main elements characterize the PCK: the Content Representation (CoRe), i.e. an overview of the particular content taught, and something related to a teacher’s Pedagogical and Professional-experience Repertoire (PaP-eR). This kind of instrument is based on eight questions that cover the PCK aspects addressed in [62]. In particular, Loughran et al. [60] originally introduced the CoRe format as an interview tool.

In the present study, questions from the CoRe tool appeared useful to elicit information about teachers’ practice (and potentially their underlying knowledge and beliefs) with respect to *concepts* taught (cf. PCK aspect (a)) and *assessment* (cf. PCK aspect (d)).

## The Bebras competition

Bebras is an international initiative, which started in 2004 in Lithuania (<http://www.bebras.org>), and whose goal is to promote informatics particularly among teachers and students of all ages. The main idea of Bebras is to organize online contests consisting of a set of short questions called Bebras tasks (or tasklets, more recently). The tasks are categorized according to age groups and levels in school as follows:

- (0) Primary, 8-9 years (grade 3-4)
- (I) Benjamin, 10-12 years (grade 5-6)
- (II) Kadets, 13-14 years (grade 7-8)
- (III) Junior, 15-16 years (grade 9-10)
- (IV) Senior, 17-19 years (grade 11-13)

The *task based* assessment style in the international Bebras contest is of particular interest [18]. The vast majority of these tasks can be answered without prior knowledge of informatics but are clearly related to informatics concepts. To solve those tasks, participants use algorithmic concepts and are required to think about information, discrete structures, computation, and data processing. Each Bebras task can both demonstrate an aspect of informatics and test the informatics experience and ability of the participant.

## Goals and Approaches

The Bebras contest has two leading principles: (1) Problem solving is the individual capacity of using cognitive pro-

cesses to compare and solve real, cross-disciplinary situations where the solution path is not immediately obvious [19], and (2) Interest and engagement are very important in problem solving [23, 24].

When teaching computer programming and more generally informatics via problem solving, it is important to choose interesting tasks (problems) to motivate students in the search of possible solution/s. Thus, one should try to present problems from various spheres of science and life, as close as possible to real life and with suitably chosen situations. Besides, the Bebras organizing committee has stated that cognitive, social, cultural and cross-cultural aspects are very important in the use of technology. This has led to the following guidelines for those who prepare the questions:

- Put strong emphasis on the influence of IT/ICT on culture and language;
- Help educational community to support school students who can use computer science in most creative and profound way;
- Develop students' ability to derive pleasure and satisfaction through intellectual life while thinking about efficient and effective use of applications of IT/ICT in everyday experience.

There are also some basic criteria for writing Bebras tasks, namely: (1) the task can be solved within 3 minutes; (2) the problem statement is easy to understand; (3) the task can be presented in a single screen page; and (4) the task is independent from specific systems.

Tasks can be of different types, starting from the most common questions on IT/ICT and their applications in everyday life or including specific integrated problems related to history, languages, arts, and, of course, mathematics. It is also very important to choose the problems so that the participants in the competition are not influenced by the digital tools (such as operating systems or the computer programs) they are experienced with.

The topics of the Bebras contests on informatics and computer literacy [25] are as follows:

- **Information (INF)** – conception of information, its representation (symbolic, numerical, graphical), encoding, encrypting;
- **Algorithms (ALG)** – action formalization, action description according to certain rules;
- **Computer systems and their application (USE)** – interaction of computer components, development, common principles of program functionality, search engines, etc.;
- **Structures and patterns (STRUC)** – components of discrete mathematics, elements of combinatorics and actions with them;
- **Social effect of technologies (SOC)** – cognitive, legal, ethical, cultural, integral aspects of information and communication technologies;
- **Informatics and information technology puzzles (PUZ)** – logical games, mind maps, used to develop technology-based skills.

This classification considers the tasks from the students' (or the "normal task-solver") point of view. Although other themes are not excluded, the contribution of CT concepts to Bebras topics is considerable. In this report we will classify Bebras tasks with respect to these CT concepts in order to analyse the Bebras contribution to the implementation of computer science in K-9 education.

### 3. K-9 CURRICULA AND GUIDELINES

#### Introduction

In this section we summarize the state of affairs of various curricula in a number of countries. We a number of model curricula in order to identify the key CS concepts and learning outcomes that are commonly agreed upon as part of early (primary and lower secondary) general education at different levels.

For countries having a fixed curriculum the description is of course easier and shorter while countries not having a compulsory general model need a more articulated description to take care of some meaningful scenarios.

#### Australia

In 2009, the Australian and State Governments decided to develop a joint curriculum (at that point each state had its own version) and a final consultation draft was released in 2012. The integration of the state curricula happened quickly in core subjects (English, Mathematics and Science) which were implemented in 2012-13. In 2014-15 they extended the implementation to Languages, Arts and Social Sciences.

Up to this point, the only computing content in the school curricula was in the IT electives subjects in high school. However, the Australian curriculum introduced computing at primary level (influenced by UK developments). The "F-10 Australian Curriculum: Technologies", where F-10 stands for "from Foundation to 10 grade", was fully developed and published on the Australian Curriculum website<sup>2</sup> by the end of 2013 as 'Available for use; awaiting final endorsement' and Australian states and territories can use the curriculum, as they choose. This curriculum describes two distinct but related subjects:

- **Design and Technologies**, in which students use design thinking and technologies to generate and produce designed solutions for authentic needs and opportunities. For example, students may explore how to build a bridge, or design a basic tool.
- **Digital Technologies**, in which students use computational thinking and information systems to define, design and implement digital solutions. For example, students may do an animation or design a web page.

We should note that Digital Technologies was the only new subject, but with limited hours allocated to it, it is expected it will be taught in combination with other topics. Relating to Computer Science, learning development from F-10 supports the understanding of the utility of technology, as well as the development of problem solving skills and an abstract understanding of Computer Science.

<sup>2</sup><http://www.australiancurriculum.edu.au/technologies/rationale>

The Curriculum content descriptors are organised around a series of Year level ‘bands’, from Foundation to Year 10. The development of both digital literacy and computational thinking commences in the F-2 band. In F-2 (5 to 8 years old), learning is based around developing an understanding of the relationship between real and virtual worlds, the use of technology in communication and the importance of precise instructions (logical sequencing) and simple problem solving in the digital world.

In Years 3-6 (8–12 years old), students are guided to develop a wider understanding of the impact of technology, including family and community considerations, and are able to work on, and communicate about, more complex and elaborate problems and projects. From Year 3, i.e. 8 years old, students are introduced to visual programming languages, such as MIT’s Scratch.

Across Years 7-10 (12 to 16 years old), students move beyond their initial community and are required to consider broader ethical and societal considerations. In this band, students should be able to solve sophisticated problems using technology, and develop an understanding of complex and abstract processes. From Year 7, students are introduced to general-purpose programming languages, such as Python and JavaScript (this is what the document recommends but in practice this is not happening yet, and teachers using high level languages are usually engaged IT teachers which have used Scratch in years 6-8 and have a small group of keen students in level 9-10).

We should note adoption and implementation was patchy in 2014 but most primary schools have started to explore implementation in 2015.

## Finland

In Finland, CS was part of the upper secondary curriculum (grades 10–12) until the early 2000s, but was then completely removed. Instead ICT was to be integrated in all subjects. Here we use ICT as a synonym of the expression digital literacy as it was defined in the ACM & InformaticsEuropeReport, 2013. Quite naturally, this ICT shift resulted in a heavy focus on using computers and tools instead of CS aspects, as teachers were not used to or trained in the latter.

In 2016, Finland will get a new national curriculum for general education (grades 1–9), where special attention has been paid to recognizing future competence needs. The current draft emphasizes the need for students to acquire basic knowledge about ICT and its development and effects on different areas of our society. More specifically, the following skills are mentioned:

- Understanding central concepts and principles of how ICT works and is used and learn how to use ICT for creating artifacts of their own. Programming is explicitly included in mathematics education, starting with students giving instructions to each other in grades 1–2, gradually moving towards graphical programming environments in grades 3–6 and using programming languages in grades 7–9. Programming should, however, not only be limited to mathematics, but also be integrated in other subjects.
- Using ICT in responsible and safe ways
- Using ICT to look up information, which is clearly related to data collection and analysis.

- Using ICT for communication and networking.

In addition to these ICT-related skills the draft also highlights several general and cross-curricular skills that can be related to CT abilities:

- Looking up, evaluating, modifying, producing and sharing information and ideas. Here exploratory and creative ways of working are considered important as they facilitate practice of these skills.
- Viewing and critically analyzing things from different perspectives.
- Being open to new solutions, using their imagination and combining different perspectives in order to find innovative solutions.
- Learning new things through e.g. play, games, physical activity and experiments.

The upcoming introduction of programming in the core curriculum has resulted in different initiatives facilitating and supporting this reform. For instance, a teacher guide called Koodi2016 (Code 2016) was published in early June 2014 with both state and industry support [58]. The Ministry of Culture and Education supports STEM education for 6-16 year olds through a six-year long project (LUMA SUOMI), in which programming plays an important role. The National Board of Education, which is in charge of the curricula reform, provides funding for professional development aimed at in-service teachers as well as projects related to the use of programming environments and tools in schools.

As for now, there is no particular focus on including CT aspects, computing, or programming in pre-service teacher training. Given the upcoming reform, this will have to be changed to make sure that newly graduated teachers have the knowledge and skill set needed to confidently teach the required curriculum.

## Italy

Since 2007, the Italian school system is undergoing a broad reform process, some aspects of which remain to be finalized. The reform is meant to change both the educational approach and the curricular organization.

The duration of compulsory education in Italy is now up to 16 years of age. For the grades K–9, CS and digital technologies are not in the scope of a specific subject (though for grades 6-8 there should be an emphasized presence of informatics activities in the subject called Technologies). The national curricular recommendations state that these contents should pertain to two rather broad areas:

- A cross-disciplinary key citizenship *digital competence* area: proficiency and critical attitude in the use of ICTs for work, life, communication; use of computer to retrieve, assess, retain, produce, present, share information as well as to cooperate through the Internet. This area spans over the whole period of compulsory education. (The Italian Ministry for Education has indeed adopted the “Recommendation of the European Parliament and of the Council” of 12/18/2006 on key competences for lifelong learning – 2006/962/EC.)

- A general *technology* subject area, that includes the use of the most common ICT tools and, “if possible,” some computer and/or robot programming: proficiency and critical attitude toward the psychological, social and cultural impact of ICTs; if possible, introduction to programming with simple languages, to create and develop projects.

The reference to programming and robots is an attempt to acknowledge several (seemingly) successful experiences promoted by enthusiastic, self-motivated (as well as self-taught) teachers.

An independent informatics subject, taught by qualified teachers, is included in the first year (grade 9) or in the first two years (grades 9–10) in the curriculum of scientific and technical secondary schools. As to the basic competences at the end of compulsory instruction for the scientific-technological area, the national recommendations just state that “[...] beyond the mastery of ICT tools, often acquired out of the school, it is necessary to develop a critical attitude [...] w.r.t. their social and cultural impact, some awareness of the relational and psychological implications of the way they are used, as well as of their effects for the environment and health; this crucial educational task is to be shared among the different disciplines” and that “whenever possible, students can be introduced to simple and flexible programming languages in order to develop a taste for creation and for the accomplishment of projects (interactive web sites, exercises, games, utility applications) and in order to understand the relationships between source code and resulting behavior.”

According to the general framework of the education of pre-service teachers, drawn in 2010, prospective primary school teachers, as well as middle school teachers of mathematics and sciences and of technology, will learn only some very basic digital literacy and are not prepared to properly deal with CS fundamental concepts.

For K–9 education a novelty is a three years ministerial project “Program your future” launched in September 2014 that has two main objectives:

1. to “provide schools with a set of simple, playful and easy-to-access tools in order for the students to learn basic computer science concepts” and
2. to “experiment the structural introduction of basic computer science concepts in the schools through programming” in a playful context this being the simplest and most enjoyable way to develop computational thinking. The activities are for a large extent code.org activities enriched with an online assistance big effort where CS-teachers in secondary schools are volunteer in assisting their colleagues in K–9 education. The project’s “ambition is that education in computational thinking will be introduced” as a curricular school subject.

## Lithuania

In Lithuania CS is called Informatics(*informatika*). As a part of the Education Reform in 1997, the Informatics core curriculum went through a major revision and it was expanded from teaching two years to four years (34 hours per year, in total 136 hours) with more focus on application and the processing of information (mainly, text processing, spreadsheets, simple computer graphics program).

Themes	Hours	Subjects is integrated into
Introduction to computer application	10	
Principles of computer use	6	
Drawing with computer	4	Art:10
Text and keyboard	14	Mother tongue:10
Internet and electronic mail	10	Mother tongue:4; Foreign language:10
Modeling with Logo	24	

Table 1: Distribution themes and time for 5–6 grades

Grades 9–10	Basic topics
Elements of algorithms and programming	Conception of algorithm, ways of writing; Programming languages, compilers; Preparation of algorithms, coding and running the program; Dialog between program and user; Entering and output of data, printing formats; Main actions of algorithms: assignment, loop; Simple data types; Stages of program development; Control data and correctness of program; Programming style and culture; Simplest algorithms and their programming.

Table 2: The optional module on programming for grades 9–10

Since 2005, the main attention in Lithuanian schools is being paid to satisfy user’s needs and to develop computer literacy. Subject title “Informatics” was changed to “Information Technologies”.

Teaching of the basics of informatics as a mandatory part has been reduced by this change of focus. Students get familiar with the basic knowledge on informatics in grade 5 or 6, when they have a *Logo* or *Scratch* course (see Table 1) and in grades 9 and 10 with focus on understanding simple algorithms and coding. The teaching process in Lithuania depends very closely on the knowledge and activeness of the teachers themselves.

There are three optional modules for grades 9 or 10: Programming, Web design and Desktop publishing. Only the first module is focused in CS concepts. This 34-hours module on introducing algorithms and programming has been implemented for grades 9 or 10 in high school. The course is aimed at summarizing and systematizing students’ knowledge on algorithms and drawing attention to their application and programming (see Table 2).

## Netherlands

In the Netherlands, educational objectives are described in rather general terms, and schools have the discretion to independently implement the objectives in the classroom. Often there are guides containing detailed interpretation of the objectives, but it is not compulsory to comply with them. In practice, publishers interpret the core objectives and publish textbooks which are used as a basis for the teaching activities.

The learning objectives for primary education (ages 4–12) are summarized in 58 general core objectives describing goals for the Dutch, Frisian, and English languages, arithmetic/math, world and personal orientation, arts and physical education [52]. Only 10 of these objectives contain aspects of CT, for example, as follows:

*Dutch language:*

4. Students learn to find information in informative and instructive texts, including schemes, tables and digital resources 6. Students learn to order (rank, arrange) information and opinions when reading school and study texts and other instructive texts, and when reading other systematically ordered sources, among others digital sources

*Arithmetic/math:*

24. The students learn to solve practical and formal mathematical problems and to clearly demonstrate their reasoning

*World and personal orientation:*

Where possible, these learning objectives should be combined with other learning objectives. For example, consider [...], measuring and processing information in, among other things, tables, timeline and charts (arithmetics/math), [...], but in particular, (45.) students learn to develop, design, implement/execute and evaluate solutions to technical problems.

The learning objectives for grades 7–9 are summarized in 58 general core objectives describing goals for the Dutch and English languages, arithmetic/math, man and nature, man and society, arts and culture and movement and sports.

Similarly to primary school, ten of these objectives contain some aspects of CT and these are described in similar terms.

Computer Science (called Informatica in the Netherlands) is an elective subject in grades 10–12 of HAVO (senior general secondary education which spans grades 7–11 and prepares students for higher professional education), and VWO (pre-university education which spans grades 7–12 and is geared towards further education at a university).

Recently, initiatives have been employed to explore the possibilities of introducing elements of Computer Science into K-9 education [81].

## UK/England

In England a Programme of Study for a new subject in the curriculum, Computing, was unveiled in September 2013, after a period of consultation following the disapplication of the previous ICT curriculum in January 2012. This was implemented as part of a revised National Curriculum for all subjects in September 2014. The changes in England have been well documented recently, for example [13, 14].

The Computing curriculum for England has the following aims:

Students:

- can understand and apply the fundamental principles and concepts of computer science, including abstraction, logic, algorithms and data representation
- can analyse problems in computational terms, and have repeated practical experience of writing computer programs in order to solve such problems
- can evaluate and apply information technology, including new or unfamiliar technologies, analytically to solve problems

Key Stage	1	2	3	4	5
Grades (US)	K1	K2–5	K6–8	K9–10	K11–12

**Table 3: Key Stages**

- are responsible, competent, confident and creative users of information and communication technology (DfE 2014)

The new National Curriculum is interesting itself as it is so short and there is no ‘fleshing out’. Assessment levels have been removed. Education is very political in the UK. The philosophy of the government is around increasing teacher autonomy by being less prescriptive about how the curriculum is interpreted (in all subjects).

Computing has three elements: computer science (first two bullet points), IT (third bullet point) and Digital Literacy (fourth bullet point). One of the issues of the implementation of this curriculum is how to incorporate all three elements seamlessly. The three elements of Computing emanated from the Royal Society Report, Shut Down or Restart [37]. There is a strong emphasis towards computational thinking in the programme of study.<sup>3</sup>

Our curriculum is implemented in Key Stages. The relationship with other countries’ grades system can be seen in Table 3.

There is a need for teacher development around the new curriculum because the introduction of a new subject has coincided with a political move towards a much less detailed curriculum.

The Computing curriculum in England is based on and heavily influenced by the Computer Science curriculum document produced by Computing At School in 2012, which was the result of two years’ work by Computing At School (CAS) members around what should be taught in school if Computing was ever introduced. At the time of writing this none of the members of CAS ever dreamt that this would actually become a reality. The speed of change has been remarkable.

Scotland, Northern Ireland and Wales have their own Education departments and their own curricula. Scotland and Northern Ireland have their own awarding bodies. Scotland has a Computing Science curriculum which it has had for many years although this was reviewed and a new curriculum launched in ???2010?. Scotland’s curriculum is very different to the English curriculum, whereas Wales and Northern Ireland teach ICT.

## United States

There is no national curriculum for K-8 computer science in the U.S., in part because the curricular standards have to be approved at the state level. Many states in the U.S. follow the Common Core Standard<sup>4</sup>. The Common Core includes

<sup>3</sup>The programme of study can be found in full (it only runs to 3/4 pages), at <https://www.gov.uk/government/publications/national-curriculum-in-england-computing-programmes-of-study/national-curriculum-in-england-computing-programmes-of-study>

<sup>4</sup><http://www.corestandards.org/>



standards for English and math<sup>5</sup> and in those standards there are mentions of technology literacy and mathematical reasoning skills that could be considered computational thinking. Details of this were provided in the working group report from 2014.

There are several groups that have worked to put together curricula for K–12 that could be used by U.S. teachers. The CSTA and Code.org are among the groups. Code.org has put together materials for K–5<sup>6</sup> as well as teacher training opportunities. They also have training opportunities and modules for CS in science and CS in math at the middle school level available<sup>7</sup>. The materials are intended to be aligned with the Common Core to make them more accessible for teachers. The CSTA materials are less detailed and include articles and activities developed for K–8<sup>8</sup>.

There is a national standard of sorts at the high school (9–12) level in the form of Advanced Placement computer science. As of 2016 there will be two AP computer science classes (one in Java programming and the other called CS principles that includes a lot of CT). Both offer students who complete the classes and earn a high enough grade on the associated test college credit.

## 4. AIM OF THE STUDY

In the analytic part of this study we investigate K–9 education from three curriculum perspectives (cf. [42, 84]). We will review the *intended* computing curriculum expressed in K–9 standards and curricula recommendations. Moreover, we will investigate the curriculum as it is actually *implemented*, by exploring the concepts covered in practice. Furthermore we address what is (provably) *attained*, by analyzing assessment practices in schools. Finally we investigate Bebras tasks, in particular is to identify which concepts they address and what type of assessment is involved.

Our research questions were as follows:

1. Which concepts and ideas are present in K–9 curriculum documents?
2. Which concepts and ideas are taught in practice? Which assessment practices are used?
3. Which concepts are assessed in Bebras tasks? How can the assessment format of these tasks be characterized?

We have addressed these questions in an exploratory case study involving curriculum documents from England, the United States and Italy, teachers from England and Italy, and Bebras tasks from the contests between 2010 and 2014.

## 5. METHOD

In this exploratory study, we have analyzed the conceptual content of curriculum documents and teachers' school practice, as well as the ways this content is assessed in school practice and the Bebras competition. To this end, we performed a document analysis, conducted interviews with K–9 teachers, and completed a conceptual analysis of a collection of Bebras tasks.

We will describe our method in more detail below, organized by the data sources used.

<sup>5</sup><http://www.corestandards.org/read-the-standards/>

<sup>6</sup><http://code.org/educate/k5>

<sup>7</sup><http://code.org/educate/curriculum>

<sup>8</sup><http://csta.acm.org/Curriculum/sub/CSK8.html>

## Curriculum documents

In order to analyze the concepts and ideas, we constructed a classification of computer science subjects into knowledge categories. Our classification is based on the 'knowledge areas' in the ACM/IEEE Computer Science Curricula report [83]. Although these guidelines are meant for higher education, the description of the content areas is useful for our classification, since they contain a recent overview of the field, certainly covering the secondary school topics. Moreover the ACM/IEEE document contains detailed specifications of the knowledge areas, which was valuable in the coding process.

We have clustered the knowledge areas into a conveniently small number of categories suitable to classify CS content for secondary education, providing enough detail to distinguish variations in content. This approach has proved to be useful in analyzing teachers' survey responses with curriculum suggestions [3] and analyzing curriculum guidelines [78]. Our classification differs only slightly from the one used by Barendsen et al. [3].

Table 4 gives an overview of the knowledge categories, referring to the ACM/IEEE document for more detailed descriptions. Note that the knowledge area Software Development Fundamentals (SDF) is spread over four categories.

The documents analyzed in this preliminary report are

- CAS curriculum, K–9 part
- CSTA curriculum, K–9 part
- English (EN) national curriculum, K–9 part
- Italian (IT) guidelines, K–8 part

For comparison purposes, we also looked at the French and Dutch national curricula for grades 9–12, as these countries don't have any formal K–9 programme or informal guidelines for K–9 CS education.

In the first phase, each document was subjected to open coding [20], extracting literal concepts and ideas from the curriculum texts. In the second (more axial, cf. [20]) coding phase similar codes were merged into one, slightly more abstract, code. Then the resulting codes were grouped into the general knowledge categories mentioned earlier.

For the coding of the CAS and CSTA documents we have made use of on Steenvoorden's [78] work.

To get a global idea about the focus of the documents, we looked at the number of occurrences of codes in each category. We view the distribution of occurrences over the categories as an indication of the relative importance of the categories. We then explored the document contents through a more detailed analysis of the documents with respect to selected categories, using the frequencies and codes as pointers to relevant text segments.

## Teacher Interviews

The aim of this part of the study was to establish some pointers to the nature of the *implemented curriculum* and the *achieved curriculum*, by conducting a small number of interviews about teachers' practice in terms of some of the concepts and ideas and also their assessment strategies with reference to these concepts.

To draw on some concrete and detailed examples, we decided to conduct a small number of interviews with practis-

<i>knowledge category</i>	<i>included ACM/IEEE knowledge areas</i>
Algorithms	Algorithms and Complexity (AL) Parallel and Distributed Computing (PD) Algorithms and Design (SDF/AL) <b>Remark:</b> concepts about data structures are covered by <i>Data</i>
Architecture	Architecture and Organization (AR) Operating Systems (OS) System Fundamentals (SF)
Modeling	Computational Science (CN) Graphics and Visualisation (GV)
Data	Information Management (IM) Fundamental Data Structures (SDF/IM)
Engineering	Software Engineering (SE) Development Methods (SDF/SE) <b>Remarks:</b> contains also ideas on collaboration; concepts without an engineering component are covered by <i>Programming</i>
Intelligence	Intelligent Systems (IS)
Mathematics	Discrete Structures (DS)
Networking	Networking and Communication (NC)
Programming	Programming Languages (PL) Platform Based Development (PBD) Fundamental Programming Concepts (SDF/PL)
Security	Information Assurance and Security (IAS) <b>Remark:</b> concepts about privacy are covered by <i>Society</i>
Society	Social Issues and Professional Practice (SP)
Usability	Human-Computer Interaction (HCI)

**Table 4: Knowledge categories for curriculum analysis**

ing teachers, using the well-established Content Representation (CoRe) methodology [60], originally intended to identify aspects of pedagogical content knowledge [76]. For this exercise, it was important to focus on teachers where there was an actual curriculum in place at K–9; we surmised that working with a small number of teachers who were actively engaged with teaching Computing with this age group was important to compare with what has been identified earlier in the *intended curriculum*.

Based on the analysis of curriculum documents, we selected three knowledge areas to focus on for the purpose of our interviews: *Algorithms*, *Programming* and *Security*.

Following the CoRe methodology [60], for each of the chosen categories, we presented the teacher with the concepts found in the preliminary analysis. The English teachers were asked to indicate which of these appear in their lessons and to select three concepts from these (or other “big Ideas”). On the other hand, the Italian teachers were asked to indicate up to three “big Ideas” for each of the selected categories, possibly drawing them from the concepts found in the curricula.

The CoRe methodology uses 8 questions for a concept to determine the nature and extent of a teachers’ pedagogical content knowledge (PCK). Because the focus of the research was on concepts and assessments only, we considered only learning goals (questions 1–3) and assessment (question 8). We therefore omitted questions 4–7 which directly asked about teaching. Thus, our questions were the following:

- CoRe Question 1: *What do you intend the students to learn about these concepts?*
- CoRe Question 2: *Why is it important for students to know this?*
- CoRe Question 3: *What else do you know about this concept (that you do not intend students to know yet)?*
- CoRe Question 8: *Specific ways of ascertaining students’ understanding or confusion around this idea.*

Given the small number of teachers that could realistically be interviewed, it was not possible to achieve a representative sample. Indeed, the K–9 range has many age groups, and it is likely to be the case that teachers have different levels of content knowledge about computing. Instead, in this small-scale study we focused on two different national frameworks and interviewed a group of teachers with teaching experience covering a reasonable range of age groups. This in-depth approach provided a means to explore practices, issues and problems, and allowed us to test our PCK-based elicitation method.

England was chosen for one group of teachers because the Programme of Study for Computing [30] (DfE, 2013) has been taught in schools across England since at least September 2014 and teachers can speak directly about their practice in delivering the intended curriculum. Italy was chosen as an alternative curriculum because there are teachers with experience of teaching at this level, despite the Informatics curriculum not being mandatory.

We interviewed the following teachers.

In England:

- 1 KS1 teacher (Grades K-1);
- 3 KS2 teachers (Grades 2-5);

- 1 KS3 teacher (Grades 6-8).

In Italy:

- 3 elementary school teachers (K-5);
- 3 middle school teachers of Mathematics and Science (K6-8), one of whom is also teaching computing topics in primary school;
- 2 high-school teachers, one with experience of teaching in elementary and middle school, the second being involved for several years in teacher training as well as in (K-13) educational projects.

In England the interview processes followed the ethics guidelines of the British Educational Research Association [12]. Teachers took part in interviews voluntarily and were provided with full information with respect to the study and use of their data. They gave permission for audio recordings to be made and transcribed. In Italy the process has been less formal, but also the Italian teachers accepted voluntarily to participate in the interviews and had essentially the same preliminary information about the study and our approach.

The interview transcripts were coded using the concepts identified in the curriculum comparison analysis. This was not done using an inductive analysis but we allowed ourselves to add new codes where necessary. With regard to coding for themes related to assessment we used an inductive coding approach.

## Bebras Task Analysis

For this report we considered Bebras tasks between 2010 and 2014. We obtained all of the recommended and elective tasks for each of those years, and the following table shows the total number of tasks by year as well as the breakdown by level of task relevant to this report.

Year	Total tasks	Level 0-II
2010	139	65
2011	126	99
2012	124	84
2013	150	120
2014	129	101
<b>All</b>	<b>668</b>	<b>469</b>

All tasks from the five years have been analysed.

In this work we are interested in considering two things regarding the Bebras tasks:

- What type of concepts are assessed in the tasks?
- What type of assessment is used in the tasks?

Because of the recent interest in computational thinking we focus on using CT terms to classify the Bebras tasks, and that analysis is presented in this section. Regarding assessment it is important to keep in mind that the Bebras tasks are multiple-choice questions. Using multiple-choice questions to assess CT concepts can be challenging so we consider the issue of how the Bebras contest organizers have structured the questions. We focus on the CT concept of algorithms in particular and classify the structure of questions addressing that concept. The final section presents the results of our analysis of the structure of Bebras tasks involving algorithms.

## CT concepts classification

The definition of the expression CT used in this report is the one developed together by the International Society for Technology in Education (ISTE) and by the American Computer Science Teachers Association (CSTA), suitable for use in K–12 education. This definition of CT identifies nine essential concepts: data collection, data analysis, data representation, problem decomposition, abstraction, algorithms, automation, parallelization and simulation. Skills related to these concepts “are not limited to CS or STEM but can be practiced and developed within all disciplines, which is crucial for broadening participation” [63].

When classifying the type of CT found in each Bebras task, we used a deductive process. The concepts as defined by the ISTE and CSTA were used as the starting point of an analytic coding procedure (cf. [20, 40]). Team members independently coded each Bebras task using one of the terms. This coding was then reviewed by another team member, who marked any disagreements regarding the classification. The disagreements were discussed until the conflicts could be resolved. The result of the discussion was the production of an operational definition of each CT term. Table 5 gives for each CT concept a short operative description used to identify where the concept applies in particular Bebras tasks.

It should be noted that the operational definitions we use are in some cases identical or nearly identical with the information provided by the CSTA and the ISTE. In some cases we provided more elaboration on the concepts, which may have extended the problems to which the terms can be applied. There were no problems that introduced CT terminology not represented in the CSTA and ISTE document. However, it should be noted that Bebras tasks sometimes address pure ICT literacy, and those questions were marked as such.

## Question structure classification

In classifying the structure of Bebras tasks we focused on tasks that were labeled with the CT category of algorithms. There were several reasons for this. First, the term is a broad one that allows the inclusion of a variety of tasks. However, since so many Bebras tasks involved algorithms in one form or another, it was necessary to limit the scope of the classification in order to be feasibly completed. We therefore limited our classification to Bebras tasks that involved only the category of algorithms. Tasks that were classified with multiple CT terms were not considered.

We used an inductive process when considering the structure of Bebras tasks involving purely algorithms concepts. A member of the team read each task in the relevant years and produced a classification for the questions, including a description for the classification. The classification scheme was discussed with other team members and slightly refined before all of the tasks were classified, see Table 6. The classification of each relevant task was completed by one team member and then reviewed by at least one other team member. Conflicts were resolved during a discussion period before the final classification for the task was determined.

## 6. RESULTS: CURRICULUM DOCUMENTS

The distribution of code occurrences found in the documents is displayed in Table 7.

These absolute numbers reflect the respective sizes of the

CT category	CSTA and ISTE (2011)	Operative definition for Bebras
<b>Data collection</b>	Collect data from and experiment; find a data source for a problem area.	Find a data for a problem area.
<b>Data analysis</b>	Write a program to do basic statistical calculations on a set of data; analyze data from an experiment.	Take data and transform it to solve a problem. Often there is some statistical analysis involved in the transformation, although the statistics do not have to be sophisticated.
<b>Data representation</b>	Use data structures such as array, linked list, stack, queue, graph, hash table, etc.	Take data and put it into a specified format. Includes descriptions of data that involve particular structures. It may involve understanding the implications of graphs or other representations on the solution of a problem.
<b>Problem decomposition</b>	Define objects and methods; define main and function.	Breaking a problem or task into smaller pieces to enable an easier or better solution.
<b>Abstraction</b>	Use procedures to encapsulate a set of often repeated commands that perform a function; use conditionals, loops, recursion, etc.	Problems that ask for the creation of a formula. The distillation of broader ideas out of narrower concepts. Finding rules that apply to a given problem. Finding a pattern to model some behavior. Identifying essential facts about a structure or problem to verify correct answers.
<b>Algorithms &amp; procedures</b>	Study classic algorithms; implement an algorithm for a problem area.	Solving maximization, minimization, or other optimization problems. Following a step-by-step procedure. Verifying potential solutions as valid or invalid. Encoding or encryption/decryption problems, including the application of an encryption scheme to a sample set of data. Debugging solutions and finding errors in a solution. Applying a set of rules to determine specific values. Choosing or verifying pseudocode or code.
<b>Automation</b>	No information specified.	No instances found.
<b>Parallelization</b>	Threading, pipelining, dividing up data or task in such a way to be processed in parallel.	Scheduling problems.
<b>Simulation</b>	Algorithm animation, parameter sweeping.	Tasks that are interactive and involve building and exploring a solution.

**Table 5: Operative description of CT concepts in Bebras tasks.**

Question structure	Description
<b>Constraint</b>	A description of some rules (possibly with a diagram about the rules) and the addition of a constraint on those rules along with a listing of possible scenarios that achieve that constraint
<b>Formula identification</b>	A description of a problem that involves a formula and a question that asks for a specific answer involving the underlying formula
<b>Optimization</b>	A set of rules (and possibly a diagram relevant to those rules) along with a optimization question (minimize or maximize) and then a listing of possible values
<b>Ordering</b>	A list of objects and properties of objects with a definition of the relationship between those properties and then a listing of possible orderings of the objects
<b>Procedures</b>	A set of procedures and a situation involving the procedures along with a goal to achieve or a set of commands given and then a listing of the possible ways the goal can be achieved or the results that the commands produced. It may involve debugging the procedures
<b>Sequencing</b>	A description of a situation along with a sequence of actions that occur in that situation and then a list of possible results of the sequencing
<b>Verification</b>	A description of a problem and then a listing of possible solutions to the problem with a request to verify which is correct/incorrect

Table 6: Classification categories for Bebras tasks.

	K-9 CSTA	K-9 CAS	K-9 EN	K-9 IT	9-12 FR	9-12 NL
<b>Algorithms</b>	14	36	15	16	13	13
<b>Engineering</b>	13	13	1	0	4	10
<b>Architecture</b>	12	26	5	3	14	13
<b>Society</b>	10	2	3	3	5	0
<b>Programming</b>	9	17	7	6	15	3
<b>Intelligence</b>	6	1	0	0	2	0
<b>Modelling</b>	6	0	2	3	0	2
<b>Mathematics</b>	5	1	1	8	8	0
<b>Security</b>	5	2	1	1	0	1
<b>Data</b>	2	24	7	13	28	12
<b>Graphics</b>	2	0	0	0	4	0
<b>Networking</b>	2	32	7	0	14	4
<b>Usability</b>	1	0	1	0	0	3
<b>Rest</b>	0	0	0	0	1	4
<i>Total</i>	<i>87</i>	<i>154</i>	<i>50</i>	<i>53</i>	<i>108</i>	<i>65</i>

Table 7: Occurrences of codes within the knowledge categories

	K-9 CSTA	K-9 CAS	K-9 EN	K-9 IT	9-12 FR	9-12 NL
<b>Algorithms</b>	16%	23%	30%	30%	12%	20%
<b>Engineering</b>	15%	8%	2%	0%	4%	15%
<b>Architecture</b>	14%	17%	10%	6%	13%	20%
<b>Society</b>	11%	1%	6%	6%	5%	0%
<b>Programming</b>	10%	11%	14%	11%	14%	5%
<b>Intelligence</b>	7%	1%	0%	0%	2%	0%
<b>Modelling</b>	7%	0%	4%	6%	0%	3%
<b>Mathematics</b>	6%	1%	2%	15%	7%	0%
<b>Security</b>	6%	1%	2%	2%	0%	2%
<b>Data</b>	2%	16%	14%	25%	26%	18%
<b>Graphics</b>	2%	0%	0%	0%	4%	0%
<b>Networking</b>	2%	21%	14%	0%	13%	6%
<b>Usability</b>	1%	0%	2%	0%	0%	5%
<b>Rest</b>	0%	0%	0%	0%	1%	6%

Table 8: Distribution of codes over the knowledge categories (relative frequencies)

documents. For example, the English national and Italian documents are written in a more compact style than the CAS curriculum. Table 8 gives the relative weights of the respective categories.

The distribution of concept occurrences for the K-9 documents is visualized in Figure 1.

The global concept distribution suggests that all four K-9 documents give substantial attention to algorithmic aspects, especially CAS, EN and IT. Programming is seen in the documents in comparable fractions. The engineering aspect is absent in the Italian guidelines, and does not play an important role in EN either. CSTA seems to have more emphasis on societal aspects than the other two documents. Hardware (architecture) and Networks receive relatively much attention in the CAS curriculum, whereas the Mathematics contribution in IT appears to be exceptionally substantial. Societal aspects are not very prominent in CAS, in favour of the more technical aspects (Engineering, Networks). These categories appear to be the main differences between CAS and EN.

Below, we will explore the **Algorithms** category in some detail and discuss a selection of the other categories in a more global way.

The codes assigned in this category during the second phase are:

CSTA: algorithm, search algorithm, algorithm sharing, instruction set, abstraction, multiplicity, information sharing, complexity, decomposition, instruction sequence, resource, sort algorithm, parallelization.

CAS: input, instruction, task, sequence, steps, multiplicity, repetition, problem solving, algorithm representation, concurrency, ambiguity, decision, selection, component, abstraction, data processing, algorithm, output, precision, decomposition, instruction set.

EN: abstraction, algorithm, data processing, decomposition, input, instruction, output, problem solving, repetition, searching, selection, sequence, sorting.

IT: sorting, sequencing, plan description, order, problem solving, procedures, decision trees, algorithmic procedures, top down, problem solving trees, finding paths in graph, algorithm, combinatorial algorithms, problem formalization, problem decomposition.

The K-9 documents mention algorithmic building blocks

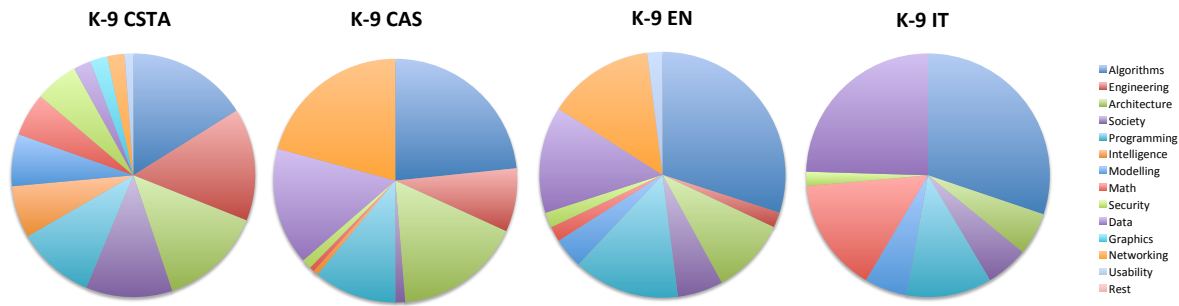


Figure 1: Visualization of concept distributions.

(such as steps, sequence, choice, selection):

*“Algorithms are sets of instructions for achieving goals, made up of pre-defined steps”* (CAS);

*“Algorithms can include selection (if) and repetition (loops)”* (CAS);

*“Describe and analyze a sequence of instructions being followed”* (CSTA).

Algorithms are connected with problem solving aspects such as decomposition and abstraction:

*“Problem formalization and problem decomposition into subproblems”* (IT);

*“Use abstraction to decompose a problem into sub problems”* (CSTA).

The CSTA and Italian document moreover indicate specific types of algorithms, such as searching and sorting:

*“Act out searching and sorting algorithms”* (CSTA);

*“( . . . ) design of simple combinatorial algorithms”* (IT);

*“Simple algorithmic procedures (sorting, calculating, logical relationships in real situations)”* (IT).

For the English national curriculum, searching and sorting are optional subjects.

Finally, the CSTA and CAS curricula refer to parallelization aspects:

*“Describe the process of parallelization as it relates to problem solving”* (CSTA);

*“Computers can ‘pretend’ to do more than one thing at a time, by switching between different things very quickly”* (CAS).

The Italian guidelines do not contain **Engineering** aspects such as specifications, debugging and testing. The CAS document appears to focus on ‘technical’ aspects such as requirements, verification, and testing:

*“Programs are developed according to a plan and then tested. Programs are corrected if they fail these tests”* (CAS).

The CSTA curriculum focuses on general aspects (designing, evaluating) and emphasises development of artifacts in a team:

*“Problem statement and exploration, examination of sample instances, design, implementing a solution, testing, evaluation”* (CSTA);

*“Collaboratively design, develop, publish, and present products”* (CSTA);

*“( . . . ) using collaborative practices such as pair programming ( . . . )”* (CSTA).

With respect to **Programming**, CAS, EN and CSTA mention program elements like variables and control structures, CSTA being the least elaborate of the three:

*“The difference between constants and variables in programs (CAS)”*

*“( . . . ) work with variables”* (EN);

*“They can use a variety of control structures”* (CAS);

*“Implement problem solutions using a programming language, including: looping behavior, conditional statements, logic, expressions, variables, and functions”* (CSTA).

The CAS curriculum points at different kinds of programming errors:

*“Understanding the difference between errors in program syntax and errors in meaning”* (CAS).

The Italian guidelines do not explicitly mention program elements, but only contain suggestions on programming language level: *pseudocode* and *hypertext*. None of the K–9 documents refers to the concept of *recursion*.

In the **Data** category, the CAS curriculum stresses the distinction between *data* and *information*:

*“There are many different ways of representing a single thing in a computer”* (CAS);

*“Many different things may share the same representation”* (CAS).

The CSTA curriculum refers to representation details only in the grade 9–12 part. However, K–9 students should be able to:

*“[ . . . ] represent data in a variety of ways”* (CSTA).

The Italian guidelines approach this category from the point of view of application areas and users:

*“Representation of knowledge: building and reading double-entry tables”* (IT);

*“Simple notions about the digital representation of non-textual information (sound, images, etc.)”* (IT);

*“Linguistic applications: inflection and concordance tables (nouns and adjectives, articles and prepositions, articles and prepositions)”* (IT);

*“Family trees”* (IT).

Several aspects related to computer science and **Society** are covered in the K–9 curricula. The CSTA curriculum is most explicit, including technology impact, career, ethical and legal issues, and privacy:

*“Identify interdisciplinary careers that are enhanced by computer science”* (CSTA);

*“Describe ethical issues that relate to computers and networks (e.g., security, privacy, ownership, and information sharing)”* (CSTA).

The CAS and English national curriculum refer to societal impact in a more global way, including general keywords such as ethics and privacy:

*“Social and ethical issues raised by the role of computers in our lives” (CAS).*

*“(...) including protecting their online identity and privacy” (EN).*

The Italian guidelines and English national curriculum concern responsible use of the internet:

*“Rules and guidelines for a responsible and correct use of the information available on the web; netiquette for web navigation and e-mail” (IT).*

*“(...) recognise inappropriate content, contact and conduct, and know how to report concerns” (EN).*

## 7. RESULTS: TEACHER INTERVIEWS

### England

Teachers were asked for some basic information about their teaching experience and then presented with a list of topics taken directly from the Algorithms and Programming sections of the National Curriculum (DfE, 2014) at KS1–KS3. No questions were asked about security as this is not included in the English Programme of Study in the form categorised as security within the ACM curriculum. There are some elements of privacy and internet safety within the English Programme of Study that do not fall into the security category as defined in the above section on curriculum. Table 9 gives an overview of the teachers initially interviewed in England. Between them they teach the whole K–9 curriculum but none of them teaches all of it. They have a variety of backgrounds in Computing. Anna, Beatrice and Fiona are class teachers in primary school and teach Computing as one of many other subjects; David is a Computing coordinator in a primary school who teaches all the children from 4–11 in the school, mostly team teaching with the class teacher. Eliza is a secondary school teacher who has been teaching Computing to children from 16–18 for 11 years and has gradually introduced Computing lower down the school over the last few years as the curriculum has changed.

Teachers were asked to look at a list of topics provided from the Computing programme of study and asked to identify what they do and do not teach and this information is shown in Table 9. They were also asked to select three topics that they were happy to talk about in more depth, and these are indicated by shading in the table. It would be expected that Eliza teaches at least the bottom half of the list and that Anna only teaches a few items from the beginning of the list, as the list moves from KS1 to KS3. On the whole this is true, although David claims to teach the material that is in the curriculum for 11–14 year olds although he teaches in a primary school. The curriculum includes the fact that students should learn about computational abstractions at Key Stage 2 (age 7–11) and some of the teachers were not sure what this meant.

Teachers were asked to choose topics that they felt they wanted, or felt confident, to talk about. Optionally they were able to elect their own topics to talk about — following the idea of Big Ideas from the CoRe methodology (Loughran et al, 2014). From the table it can be seen that 3 of the 5 teachers wanted to talk about creating simple programs, and three out of 5 wanted to talk about either debugging programs or detecting errors in algorithms. This indicates firstly that these areas are those they feel they are competent to talk about, but also has the side-effect of skewing our data to be in the area of simple programming and

debugging. It is therefore not surprising that all teachers then mentioned debugging when they came to asking them the CoRe questions.

One of the teachers with a strong background in Computing chose her own areas — Decomposition and Algorithms Design and Planning — as the ones she wanted to discuss, according to the CoRe methodology.

When coding the data we used the codes that were already established by the examination of the curricula from different countries. The teachers then responded to the questions in the areas that they had chosen and Table 10 shows the occurrence of different themes in their data, once coded. We added more categories as we came across them, but in essence our new categories were around teachers’ beliefs and practices relating to pedagogy (these are discussed later in this section).

### Teachers’ characteristics

The teachers interviewed had different backgrounds and attitudes towards the new curriculum.

**Anna** – Anna is an experienced teacher who not only teaches her own class, but has also participated in national initiatives to support primary teachers in England. Based on her extensive experience as IT developer, Anna holds firm beliefs on importance of teaching rigorous work flow, (represented by, e.g. the concept of decomposition) right from the start in KS1 and KS2 where she teaches. For each problem, she wants her students to “*slow down, break it up, and look at each bit*” rather than “*just bash the buttons*” or “*just do things*”. She teaches her students concepts she considers important for all of computing while considering what the students will learn in subsequent key stages.

**Beatrice** – Beatrice is relatively new to teaching but enthusiastic about learning to teach Computing:

*“As a new teacher I am still learning a lot about these topics. I am the only teacher in my school who understands anything about Computing so I don’t think there is a lot of confidence around about teachers in schools.”*

Beatrice does not know anything more about the subjects she discussed than her KS2 students. When asked about the importance of learning about these concepts, she reiterates the importance of learning the computing concepts well and emphasizes the importance for students to understand them in order to be better equipped in their everyday life. She does not refer to the computing curriculum as a whole and the groundwork that is being laid in KS2 for the coming computing education in subsequent key stages.

**David** – David is a specialist primary Computing teacher who has responsibility for Computing teaching across the whole school. The model adopted at his school is for him to “team teach” with class teachers so that they can learn to teach Computing from his model. He has expertise beyond what he is teaching the children and believes that an important aspect of delivering the curriculum content is resilience children can potentially build up through learning to debug. He also uses a range of assessment techniques to try to capture the learning of the students.

**Eliza** – Eliza is an experienced Computing teacher who has an industry background and has taught Computing up to grade 12 for 11 years. Eliza has a clear picture of the whole of the computing curriculum for all the key stages and beyond. She intends to equip her students well for the learning and understanding of computing in coming key stages and plans

<b>Name</b>	<b>Anna</b>	<b>David</b>	<b>Beatrice</b>	<b>Fiona</b>	<b>Eliza</b>
Age group taught	4-7	4-11	7-11	7-11	11-14 (18)
Computing knowledge (S/M/W)	S	M	W	W	S
Hours teaching Computing/week	1	10+	2-3	1	10+
Years teaching	10	6	2	10	11
Years teaching Computing	10	2	2	2	11
<i>Algorithms</i>					
Implementing algorithms as programs	Yes	Yes	Yes	Yes	Yes
Following precise and unambiguous instructions	Yes	Yes	Yes	Yes	Yes
Using logical reasoning to explain how simple algorithms work	Yes	Yes	Yes	Yes	Yes
Detect and correct errors in algorithms	Yes	Yes	Yes	Yes	Yes
Design and use computational abstractions	Yes	Yes	Not yet	No	Not sure
Understand key algorithms that reflect computational thinking (eg sorting and searching)	Yes	Yes	Yes	No	Yes
<i>Programming</i>					
Create simple programs	Yes	Yes	Yes	Yes	Yes
Debug simple programs	Yes	Yes	Yes	Yes	Yes
Use sequence in programs	Yes	Yes	Yes	Yes	Yes
Use selection in programs	No	Yes	No	Yes	Yes
Use repetition in programs	Yes	Yes	Yes	Yes	Yes
Write programs that control physical systems	Yes	Yes	No	No	Yes
Write programs that simulate physical systems	Yes	No	No	No	No
Use two or more programming languages (one of them textual)	No	Yes	No	No	Yes
Make appropriate use of data structures such as lists or arrays	No	Yes	No	No	No
Use procedures and functions in programs	No	Yes	No	No	Yes
<i>Specific (Algorithms)</i>					
Decomposition (chosen by Anna)	Yes				
Algorithm Design and Planning (chosen by Anna)	Yes				

**Table 9: What teachers do and do not teach in England.**



Name	Anna	David	Beatrice	Fiona	Eliza	Total
ALG algorithm	Y	Y	Y	Y	Y	5
ENG debugging	Y	Y	Y	Y	Y	5
ALG instruction	Y		Y	Y	Y	4
PRO program	Y		Y	Y	Y	4
ALG decomposition		Y	Y		Y	3
ALG output			Y	Y	Y	3
ALG sequence			Y	Y	Y	3
ENG correctness	Y	Y		Y		3
ENG design	Y	Y			Y	3
ALG logic			Y		Y	2
ALG precision				Y	Y	2
ALG problem solving		Y		Y		2
ALG repetition	Y		Y			2
ALG steps			Y		Y	2
ENG testing		Y		Y		2
PRO logic error			Y		Y	2
PRO syntax error			Y		Y	2

**Table 10: The occurrence of different themes in teachers’ data (England).**

and designs her teaching accordingly. In her words, *“I think it is important that you don’t miss any foundations in their training because that’s what creates the gaps.”*

**Fiona** – Fiona is an experienced teacher who is relatively new to Computing but is undergoing training to become a primary Computing specialist. While Fiona considers it important to teach her students good problem solving skills, she is not sure as to what exactly to teach them: *“I do wonder whether debugging may change into creating the bugs themselves, [...] we have to be careful with what we are equipping them with [...] we have had children in the past by the time they reach the end of Key Stage 2 have been able to bypass certain security systems that we have in school.”* She believes children need to learn computing to be able to understand technology rather than only use it. She does not mention content knowledge beyond what she teaches the students.

### Themes

It can be seen in Table 10 that all five teachers discuss the terms algorithm and instruction and talk about debugging to some degree. In the next sections we look at some particular themes emerging from the interviews in terms of concepts teachers discuss under these headings:

- Algorithms
- Programming
- Debugging and the notion of correctness

### Learning about algorithms

All teachers discussed algorithms at some level. For example, with the youngest children, Anna described that *“the word algorithm has something to do with steps and instructions and getting something right.”* For Anna, just the familiarity with the word is what is needed at this early

stage... *“so we talk about an algorithm for making a Lego structure or making a drink. It’s a word that I’m trying to get them to be aware of in their general vocabulary.”* Anna refers to the Bloom’s taxonomy and the importance of knowledge and terminology as a lower-level skill for young children.

With children who are slightly older, the teachers describe that they use both the words algorithm and instructions and ask children to show their understanding by being able to identify the outcome of the algorithm: *“so they need to be able to understand what the algorithm is for, so what the instructions are for, what the outcome is”* (Beatrice).

David is the only teacher who linked the teaching of algorithms directly to computational thinking:

*“... how it helps with their computational thinking and how it will help them see things more logically and be able to develop their own algorithmic thinking better and all of those sorts of things”* (David).

At the secondary level, there is more expectation that children should be familiar with algorithms for particular tasks such as sorting and searching. Eliza describes a range of algorithms that she introduces her students to, and is aware that there are many different algorithms and that students should try to understand them.

*“So personally I would go quite slowly and do a lot of different algorithms so I would do the Intelligent Piece of Paper with the noughts and crosses and then sorts of things like that...”* (Eliza).

Eliza then discusses established algorithms that she would or would not introduce students to before the age of 14 (Grade 8):

*“There are lots of nice searches and sorts in programming that are quite structured and you can build from one to the next one... I might do a binary search with a key stage 3 group if it was a quick group, but I might stick with the linear search. Sorting – will do a bit sorting with them but nothing complicated like quicksort algorithms or anything like that. Probably I wouldn’t even go as far as a bubble sort just do a simple insertion sort or something like that – with a pack of cards”* (Eliza).

### Debugging and the concept of correctness

Debugging was mentioned frequently throughout the interviews. It is clearly a skill that teachers feel is important for children to master. *“They need to know what debugging means, so debugging is obviously correcting the algorithm and making the program correct so that it works correctly”* (Beatrice).

Teachers are also able to see the cross-curricular benefits of being able to debug for other subject areas, and as a wider skill, as shown in this comment by David: *“And for me on a child development level I suppose that’s a much bigger win, that’s why debugging is a really useful thing for them to have”* (David).

The teacher teaching the youngest children, Anna, was very enthusiastic about getting children to design and plan before working and not tinker, and linked this to the difficulties that teachers have with debugging:

*“When I’m talking to teachers and they say it’s a nightmare when it comes to debugging I ask them do you have an algorithm for them to go back to? And they go ‘a what’”* (Anna).

Another of the primary teachers wants her students to

be able to understand an algorithm sufficiently to be able to predict if it would or would not run — some notion of correctness — and thus be able to debug before running: “...before they run that code, be able to identify whether there may be errors in it straightaway” (Fiona). The idea of developing skills in predicting errors is commented on by other teachers:

*“I want children to be able to look at work, whether it’s their own or somebody else’s, be able to see what the output of it is and when there are errors be able to work back from the output to be able to find the errors and hopefully correct them. So there may be some logical errors in there, there may be some syntactical errors and be able to tweak those so that they can then get a program function”* (David).

This is actually quite a difficult skill for the primary school students to master, depending of course on the complexity of the algorithm; overall the emphasis on debugging and correctness can support children in developing some resilience and ability to keep trying when something is not successful:

*“And I see the debugging element of computing as a really good way of developing their resilience and their determination skills”* (David).

### Programming

All teachers talked about programming at some level. For the youngest age group, Jane talked about programming robots such as the BeeBot. Other primary teachers mentioned children using Scratch from age 7–11, with secondary school using a combination of Scratch and a text-based language. Teachers are clear that programming is important, as Lizzie comments: *“I just think it’s important in this day and age when everything is programmed that they understand what it means and what goes on behind it in order for them to understand the world around them”* (Lizzie).

In terms of programming concepts, only one of the teachers mentioned variables or assignment. One teacher chose to talk about teaching sequence as a concept. Three teachers said that they taught selection but only one mentioned it in their interview. In contrast all teachers of all age groups taught repetition, to some degree.

Teachers had some differing opinions on the extent to which children should tinker and explore when learning programming or whether they should always plan and design. For example, Anna feels strongly that even young children should design an algorithm before any hands-on work with BeeBot or whatever tool they are using:

*“That’s what I want them to learn: don’t just go for the hacking. Sit back and have a little think about what you can work out that you want it to do and how it might work... if they’re in literacy they write a plan. In DT they do their plan. In science they do a plan. Perhaps in art they don’t, but even then we make them think about it. Why do we let them do it in computing?”* (Anna).

In contrast, Beatrice feels that exploring is a better way for children to learn concepts such as repetition:

*“We use repeat, we use forever — I give them the opportunity to experiment with the different ones. I think that they should... be given an outcome and then they can figure out what all the different coding and all the different colours mean... only by just experimenting — otherwise — if they don’t learn it themselves... that ‘forever means that that can always keep happening’ — if they don’t experiment with that — I don’t think I could just teach them like ‘Look you use*

Name	Anna	David	Beatrice	Fiona	Eliza	Total
Observation	Y	Y	Y	Y	Y	5
Open-ended task	Y	Y	Y	Y	Y	5
Questioning	Y	Y	Y	Y	Y	5
Giving buggy code	Y		Y	Y	Y	4
Screenshots of code	Y			Y	Y	3

**Table 11: Teachers’ assessment strategies (England).**

*Forever, this is what it means’ — they need to experience it”* (Beatrice).

However, Beatrice has been identified as having less content knowledge. Some teachers have developing content knowledge as new primary teachers of Computing; the result is that it is difficult for them to clearly express what children learn with respect to programming with appropriate technical language.

*“... and they need to understand the coding, and how the coding works, in all the different colours, to be able to create the program, and understand how it works”* (Beatrice).

Teachers working at primary school discuss visual environments as a suitable tool for teaching programming, with David reporting that he does not feel that text-based programming is appropriate at primary school. At secondary school, it is felt that text-based programming is more appropriate, as Eliza reports: *“So really at KS3 I want them to be exposed to the syntax of a language, to be exposed to the structures of a language”* (Eliza).

However she explains that visual environments have their uses at the beginning of secondary school as long as they are taught with constructs that map easily on to a text-based language.

### Assessment

Teachers were asked, for each topic that they chose: *“What are the specific ways of ascertaining students’ understanding or confusion around this idea.”* A range of strategies were suggested — we have summarised them as shown in Table 11.

As can be seen in the table all teachers talk about observing the children to find out how much they have learned about algorithms and programming: *“The ones that make more progress are the ones who sit back and map it out. A lot of it is just watching and giving them activities”* (Anna, teaching age 4–7). At all ages, observation is a key formative assessment tool: *“Just by going and looking at what they are creating”* (Beatrice, teaching age 7–11).

Another key mechanism being used to assess childrens’ progress is through talking to them, questioning them and asking them to talk about their own progress:

*“Talking to them... and saying what can you see that’s working, which bits do you think are working and which bits do you think aren’t working, why that might be and why do you think and using some of those probing or open ended questions can be quite a useful way of judging their understanding”* (David).

*“Asking them how they would code a program. How would they put the algorithm and coding together to make some-*

thing work. From asking them those questions I would definitely be able to identify whether they knew what they were talking about, they would know the colours of instructions that they would need to use. I think I could easily assess them by talking to them about what they have created and how they did it” (Beatrice).

Another strategy used is self and peer assessment: “I want children to be able to look at work, whether it’s their own or somebody else’s, be able to see what the output of it is and when there are errors be able to work back from the output to be able to find the errors and hopefully correct them. So there may be some logical errors in there, there may be some syntactical errors and be able to tweak those so that they can then get a program function” (Eliza).

Giving them opened-ended tasks and then asking them questions are key aspects of formative assessment: “Why are you doing that? Do you have one of these?” (Anna). Teachers used open-ended tasks or programming tasks to help children practice the skills they needed and implement algorithms as programs:

“I have a lot of task-based sheets – we teach a topic and then we give them a task to do on that topic, so there’s an awful lot of... here’s a little algorithm go away and write it... here’s a little algorithm, have a go at that one” (Eliza).

In terms of summative assessment, teachers talking about photographic evidence of what the children have achieved at primary school, and having some multiple-choice tests or homework at secondary school, but across all interviews there was a greater emphasis on formative assessment or assessment in order to support students’ progress.

“We did take photos of things that they’d fixed or things they had broken and bits and pieces like that and again sort of throw that up on the blogs” (David).

“I do the multiple choice exercises and I do tests and I set the homeworks where they write in Python and when they do bug-checks – so I’m trying to cover all different angles to get a grip on which bits they didn’t understand of each task. But they are all different – each individual will misunderstand something in their own individual way” (Eliza).

Fixing errors is an other activity that can lead to assessment as it enables teachers to see how good children are at trouble-shooting: four out of the five teachers mentioned this:

“I think giving them bad stuff has got a really valuable place to play. In terms of their assessment you are then looking at whether they are able to rectify the problems and I suppose that blurs into the debugging skills...” (David).

In summary, teachers focus on trying to ascertain childrens’ understanding to a large extent without formal testing: “It’s when a child gets that lightbulb moment – that’s when the real power comes – being able to capture those, in assessment terms” (David). Teachers are obviously able to employ a range of assessment strategies to this end. Processes for summative assessment at primary level are less evident in the teachers interviewed.

## Italy

The Italian teachers who accepted to take part in the interview received an outline with the general areas and the intended questions a few days before the appointment. Together with the interview scheme, they were also given a few notes about the following curricular material:

- the (thin) national recommendations on *digital compe-*

*tence and technology* areas, see Section 3;

- a tentative document with more comprehensive potential guidelines for (Italian) compulsory education;
- the ACM/CSTA models of computing curricula [74];
- the recent national computing curricula of UK [33].

(Actually, one of the teachers could only see these notes at the beginning of the interview).

Two primary school teachers were interviewed together; all the other individually, either directly or via Skype. At the beginning of the conversations, the teachers described their experience. Then each interview proceeded according to the proposed scheme. The teachers could however interpret the questions freely, to some extent, in the light of their real views. The interviews lasted from 1 hour and 15 minutes to about 2 hours and a half.

## Teachers’ characteristics

The teachers come from a very wide area of northern Italy. In conformity with the national education systems, they are usually enabled to teach at only one of three levels: primary (K-5), lower secondary (K6-8), or high school (K9-13). Some of them, however, have been able to teach at different levels within special institutional or inter-institutional cooperation projects.

Most of the teachers do not have a strong background in computing, but have learnt what they know about this subject precisely for instructional purposes. The information in the header of table 12 roughly characterizes the sample of teachers interviewed in Italy.

Alessandro and Roberto are experienced primary school teacher. They introduced Logo in the mid-80s and have since then been interested in introducing programming in elementary education. Sonia is a young primary school teacher. She completed her degree five years ago with a teacher internship program on computing topics addressed to 5th graders, that included programming in Scratch and Logo. Then she continued to cooperate with her colleagues on this subject.

Francesco, Lorenzo and Martina are middle school teacher of Mathematics and Science. Francesco regularly teaches a variety of computing-related topics, including programming in Scratch, BeeBot and Lego robots both to his students (K6-8) and, in team teaching, to elementary school children (K-5). Lorenzo teaches a little computing: an introduction to miscellaneous informatics topics and an extracurricular (elective) Scratch lab. Martina is an enthusiastic teacher, who has been responsible for the information/web services used in her school for about 15 years. Besides being involved in basic digital literacy programs (word processing, spreadsheet, presentation programs, use of browsers, construction of web pages), at present she works in cooperation with a team of scholars in computer science education.

Maurizio is an experienced high-school teacher of Informatics, with a very strong background in computer science. He has also been teaching computing topics in primary and lower secondary schools for the last 6 years (special projects), namely using Scratch (mostly K5, but also lower grades), Lego robots (K8) and GIS (K7). Finally, Giuseppe worked for several years as a teacher of Mathematics and Physics in the high school, where he introduced computing subjects since the 80s, within the National Informatics Project (PNI) initiative that gave him the opportunity to

develop a broad knowledge of the foundations of computer science. He then turned to teacher training and to the study of pedagogical issues arising in mathematics and computing at all levels of instruction, which led him to cooperate in educational projects with elementary and middle school teachers.

In the Italian context where the national recommendations are quite vague, the main concern of teachers appears to be the potential of computing topics and abilities to attain general, trans-disciplinary educational objectives.

As the teachers remark:

*“Primary school has usually taken a pre-disciplinary approach, in contrast to the lower secondary level [...]. And above all, in my view, primary school should limit as far as possible any ‘formalization’ of the disciplines”* (Alessandro).

*“My aim is not to train prospective computer scientists or experts about robots. I don’t care at all about this. I care that [pupils] see what there is in the world and are able to choose. And that they learn some method. Teamwork is fundamental for me, this is essential. And the fact that they have a logic in the work they do, that they can explain what they do”* (Francesco).

*“The important [aspects] are fondness, enthusiasm [...], discovery, curiosity [...]. And [...], as usual but important, cooperation, teamwork. And I might add respect for the work of others”* (Maurizio).

The sample of teachers interviewed in Italy have quite diverse backgrounds, namely: Science of Education, as usual, to teach in the elementary school; Agricultural Science, Biology, Computer Science, Mathematics and Physics in the case of middle and high school. Also the paths that led them to choosing to teach a bit of computing and programming are varied and often interesting. Alessandro, for instance, looks back to his first experiences:

*“The educational, pedagogical approach”* of Papert’s ‘constructionism’ *“has really changed my perspective. In the mid-80s I had the opportunity to work in one of the first schools [...] that created a Logo lab, with the Commodore 64. [...] Thus, I had one of the very first experiences in my area and, I think, in Italy too. I came back in my school [...] and I suggested to develop a lab also there. [...] I learned Logo by myself, and then I started to explore with the children”* the potential of Logo.

Then, Alessandro explains the role of computing in his pedagogical view: *“In the primary school the approach surely cannot be rigid. [...] It should be an ‘immersive’ approach, in some respect, i.e.: I build a challenging environment, I bring you within this environment, I encourage you to formulate projects and I help you — I’m a mentor, I give you advice. [...] Scratch is the real descendant of Logo, in terms of educational philosophy. [...] What it has actually added is the ‘2.0’ social environment. That was the big step forward.”*

Sonia, on the other hand, follows a more standard, structured approach, but cares about the children’s attitude toward the computing devices: *“I’ve noticed that the children at the computer tend to be passive. They see the computer as something ‘intelligent’, something far out of their grasp, and they don’t know that it is some people who wrote the programs, who made it work.”*

To mention also a couple of meaningful excerpts concerning the middle school, Francesco seems to take an ‘engineering’ perspective: *“I want them to realize what it means to design, the difference between production and design. [...] And*

*then the technical report in which they analyze the starting point, the problem, the solution, the project.”*

And Martina cares about the implications of the evolution of ITs for her subject: *“Looking at what’s going on, for example, around 3D printing [...] I came across a problem: well, I must change the approach to the teaching of solid geometry, since by doing it in the standard way, the boys won’t be able to deal with something so nice, so creative, potentially, [...] something that will be in their houses.”*

## Themes

Tables 12 and 13 report the “big ideas” — or sometimes “relevant abilities” — explicitly suggested by the teachers (shading) or simply emerging from the analysis of the transcripts (white background). It should be noticed that the listed “ideas” are those deemed to be most important by the interviewed teachers, but are by no means exhaustive of their learning objectives (consequently, the option “No” does not appear in the table cells). Of course, the teachers were unaware of the choices of their colleagues.

As an overall picture, we can see that not all the items indicated by the Italian teachers can be categorized precisely as “ideas”. On the one hand, they do not appear to care much about specific disciplinary concepts. Rather, they are interested in the development of mental structures, general competences and abilities with trans-disciplinary potential that cannot be easily formalized. On the other hand, they tend to propose operational tasks, that may result in concrete experiences for their pupils and tangible products.

Moreover, as far as the “security” area is concerned, the teachers are mostly interested in social and individual safety issues, rather than in its technical implications that fall in the corresponding category of the ACM/IEEE curricular models [74] — see table 13.

Also the Italian data were coded using the concepts identified in the curriculum comparison analysis as well as a few additional categories taking into account the teachers’ beliefs and pedagogical practices. The occurrence of different themes is summarized in table 14.

## Learning about algorithms

All teachers discussed algorithms in some respect and, in particular, considered this broad category from the viewpoints of procedural thinking, problem solving and design. A selection of the teachers’ comments follows.

In the earliest stages of instruction the focus is on children’s active, bodily experience. In Giuseppe’s words: *“In the elementary school children, before conceiving any algorithm, should be educated to follow procedures, to concretely ‘do’ such things. [...] For the children of first and even second grade there are several prerequisites. Otherwise they won’t be able to think of a real algorithm. They’ll struggle.”*

Indeed, according to Roberto, usually kids’ approach to (their) procedures is not mindful: *“In terms of children’s experience, I see that they don’t use an algorithm because they proceed by trial and error. [...] They go there, they begin to tinker, they do... but they aren’t aware of what they have done. [...] So they don’t have an algorithm.”*

Teachers appear to be especially concerned with the connections of algorithms with problems and problem solving practice.

*“A first important idea, a basic one, which is in my opinion at the root of algorithms, is to identify the problem. [...]*

Name	Alessandro	Roberto	Sonia	Francesco	Lorenzo	Martina	Maurizio	Giuseppe
Age group taught	6–11	6–11	6–11	6–14	11–14	11–14	8–19	(6–19)
Computing knowledge (Strong/Middle/Weak)	M	M	M	M	M	M	S	S
Hours teaching Computing/week (average)	1	< 1	(3)	4–5	< 1	1	18	n.a.
Years teaching (nearly)	30	30	5	10	10	15	20	30
Years teaching Computing (nearly)	30	30	3	5	5	10	20	30
<i>Algorithms: procedures</i>								
Practicing procedural tasks (K-3)		Yes						Yes
Introspection and verbalization of procedures (K-8)		Yes			Yes			
Sequencing the operations in the right order (K-8)		Yes		Yes		Yes	Yes	Yes
Understanding the logic of algorithms (K-8)				Yes			Yes	
Understanding conditional and iteration (K6-8)						Yes		
Thinking in terms of whole strategy (K-5)		Yes						
<i>Algorithms: problem solving</i>								
Decomposing problems into smaller parts (K-8)		Yes	Yes	Yes		Yes		
Problems that can/cannot be solved by algorithms (K-5)	Yes							
Generalizing to several problem instances (K4-8)		Yes	Yes		Yes	Yes		
Different procedures can lead to the same result (K4-5)		Yes	Yes					Yes
Logical relationships between processed data (K-8)								Yes
<i>Algorithms: design</i>								
Providing a clear ‘workflow’ to follow (K-5)							Yes	
Modeling simple behavior (K6-8)				Yes			Yes	
Describing algorithms in different languages (K6-8)								Yes
Compactness and effectiveness of a solution (K-5)	Yes	Yes	Yes					Yes
<i>Programming: language</i>								
Knowing the typical basic operations (K-8)				Yes				
Building blocks and syntax of a formal language (K-5)						Yes	Yes	
Universality of the main constructs (K-5)	Yes							
Using different languages (K-8)			Yes	Yes		Yes		
<i>Programming: coding</i>								
Formalizing accurately and precisely (K-8)	Yes	Yes	Yes			Yes	Yes	
Modifying code for self-expression (K-5)	Yes						Yes	
Programming to implement models of behavior (K6-8)							Yes	
Coping with debugging tasks (K-8)	Yes			Yes		Yes		
<i>Programming: design patterns</i>								
Understanding the role of control structures (K-8)	Yes			Yes	Yes	Yes	Yes	
Procedure parameters (K-5)	Yes	Yes	Yes					
Using a counter (K-5)	Yes							
Absolute assignment vs. operator assignment (K6-8)					Yes			
<i>Data: representation</i>								
Knowing that there are different types of data (K6-8)					Yes		Yes	
Representation of spatial information (K6-8)					Yes		Yes	
Data coding in files (K6-8)					Yes			
<i>Data: interpretation</i>								
Data vs. information (K6-8)								Yes
Knowing reliable sites (K-5)								Yes
Evaluating data sources (K-8)		Yes		Yes		Yes	Yes	Yes
<i>Data: collection and organization</i>								
Basic use of a search engine (K6-8)				Yes	Yes	Yes		
Logical organization of data (K6-8)				Yes				Yes
Organization of files and folders (K6-8)					Yes			
Architecture of digital documents (K6-8)						Yes		

Table 12: What Italian teachers focus on. (Giuseppe is a teacher trainer.)

Name	Alessandro	Roberto	Sonia	Francesco	Lorenzo	Martina	Maurizio	Giuseppe
Age group taught	6–11	6–11	6–11	6–14	11–14	11–14	8–19	(6–19)
<i>Security: technical issues</i>								
Saving a backup copy of work done (K-8)								Yes
Issues related to password and authentication (K6-8)					Yes	Yes		
Treatment of network data (K6-8)					Yes			
<i>Security: personal safety ad social issues</i>								
How to behave in digital environments (K-8)		Yes	Yes			Yes		
Protecting personal identity and data (K6-8)				Yes		Yes		
Positive vs. negative behavior in social networks (K6-8)						Yes		
Being aware of cyber-bullying (K-8)	Yes			Yes				
Copyright and licensing implications (K6-8)				Yes		Yes		
<i>Other topics</i>								
Basic operations of an operating system (K6-8)					Yes			
Cooperation in virtual communities (K-8)	Yes					Yes		
Caring about enthusiasm-cooperation-respect (K-8)							Yes	

**Table 13: What Italian teachers focus on (continued).**

To distinguish the problem from its variables items. [...] That is, to recognize the problem in itself, the core of the problem, I don't know, what is common to problems that may look different" (Martina).

"I think it's fundamental to figure out what's the problem to be addressed" (Francesco).

"I would say that the primary school should endeavor to find the situations, the tasks, the environments in which, for example, children are led to distinguish between those problems that can be solved by an algorithm and those that cannot. [...] Because often the kids get confused in this respect" (Alessandro).

The relationships between algorithms and problems include the idea that I can explore different algorithms to solve the same problem and then it is important to ask, as suggested for instance by Giuseppe, "if I can get the same result by a different procedure, in a different way, by following a different path."

Another aspect on which the teachers insist is the need of precision, accuracy: "In an algorithm there is a sequence of operations to be carried out in a strict, inescapable order, in the sense that if you change the sequence, you get a different result. That is, you cannot do things in a haphazard way, you have to choose the right sequence of operations to get a correct output" (Martina).

Interestingly, algorithms are also viewed as a means to devise models, "intended as a simplified representation of a complex system. [...] The most important thing is that [children] understand that in order to deal with a complex situation they have to build a model" (Maurizio).

## Programming

A variety of reasons are mentioned to account for the educational value of programming. According to Alessandro, programming is important, first of all, because "it is a form of self-expression." For Roberto, "the child is usually moody, emotional, [...] impulsive," so programming "should help him

to be rational."

"Learning a programming language, from a certain point of view, allows you to better understand the world. You have an additional tool for understanding the world" (Maurizio).

Only one teacher seems to be a little skeptical about the role of standard formal programming in early education: "When it comes to connections between language structures and some reality — because problem-solving is essentially this — with children and pupils [...] we have to start from the language structures that are more familiar to them. [...] We made a mistake, when we started using Logo in the elementary school, because [...] the language syntax was too strict, with spacing, with brackets, and so on. [...] It wasn't a simple language for them" (Giuseppe).

Often, in primary school, programming is introduced as 'storytelling': "There is much programming work before. So: What story do I invent? What I want to do? What is the main character? Where?... The plot, in short. And that's programming for me" (Roberto).

We then proceed with a few excerpts addressing a selection of the various aspects discussed by teachers.

To begin with, the features of precision and accuracy of a programming language have been taken into account by most of the teachers. For instance: "Precision of language. And correctness of the language, too: If you swap those two things you don't get the same result" (Roberto).

Quite unexpectedly, we can find frequent remarks about the benefits of being exposed to more than one programming language.

"About programming my concern is that they understand that there are languages with which you can give instructions to a machine. And you can do it using Logo, using Scratch, or using any language" (Sonia).

"About programming my concern is that they learn to use different languages, that they understand what are the very key elements of programming" (Francesco).

"Important idea: to understand terms and syntax of a for-

Name	Alessandro	Roberto	Sonia	Francesco	Lorenzo	Martina	Maurizio	Giuseppe	
Age group taught	6–11	6–11	6–11	6–14	11–14	11–14	8–19	(6–19)	Total
ALG: algorithm	Y	Y	Y	Y	Y	Y	Y	Y	8
PRO: program	Y	Y	Y	Y	Y	Y	Y		7
ALG: sequence/order		Y		Y		Y	Y	Y	5
ALG: abstraction/generalization		Y	Y		Y	Y		Y	5
ALG: precision/formalization	Y	Y	Y			Y	Y		5
ENG: design	Y	Y		Y			Y	Y	5
PRO: control structure	Y			Y	Y	Y	Y		5
DAT: data				Y	Y	Y	Y	Y	5
OTH: evaluation of data source		Y		Y		Y	Y	Y	5
ALG: problem decomposition		Y	Y	Y		Y			4
ENG: evaluation/efficacy	Y	Y	Y					Y	4
PRO: variable	Y	Y	Y		Y				4
PRO: language	Y		Y	Y		Y			4
ENG: pair programming/team work		Y	Y	Y			Y		4
DAT: data organization				Y	Y	Y		Y	4
ALG: procedural task		Y			Y			Y	3
ALG: algorithm logic				Y			Y	Y	3
ENG: testing/debugging	Y			Y		Y			3
NET: search engine/data collection				Y	Y	Y			3
MOD: modeling/simulation				Y			Y		2
ALG: input/output				Y		Y			2
ENG: exploration/heuristics				Y			Y		2
PRO: implementation/coding	Y						Y		2
PRO: syntax/program structure						Y	Y		2
DAT: data representation					Y		Y		2
DAT: type					Y		Y		2
DAT: table				Y				Y	2
ALG: selection/repetition						Y			1
ALG: problem solving/feseability	Y								1
ALG: algorithm representation								Y	1
ENG: work plan							Y		1
ALG: instruction set				Y					1
PRO: constant					Y				1
DAT: data vs. information								Y	1

**Table 14: The occurrence of different themes as teachers' focus (Italy).**

mal language, a visual one and a textual one — to see both examples. [...] To have an idea of a textual one is important as well, in my opinion, in order to develop abstraction, and then to get to the point. [...] And also knowing different numbering systems has the same logic” (Martina).

Variables are considered to be a hard topic, both for primary and middle school. As stated by Lorenzo, “In Scratch, for example, you have two instructions: to assign a value and to increment (decrement) it.” However, pupils find it difficult “to understand in what circumstances to assign a value” and in what circumstances to change it. So, according to the teachers, the main use of variables is in order to represent procedure parameters.

Also the educational potential of debugging is worth considering, particularly in the middle school: “An important aspect is ‘debugging’. Once you have written the program, you have run it... Well, you don’t have to take the fact that it doesn’t work as a defeat. It is a starting point anyway, to be able to solve the problem, that is, to see what was wrong. Debugging is important from the educational, pedagogical viewpoint... There is a procedure, you have tried to formalize it, may be the procedure is wrong or maybe the formalization is wrong, isn’t it? [...] Just as an approach to problems, to difficulties. The real problems are like that” (Martina).

Italian teachers, like their English colleagues, do not fully agree on the implications of explorative tinkering vs. more rigorous planning when learning to program. In Roberto’s perspective, for instance, a major educational objective is precisely to overcome the trial-and-error approach, whereas Maurizio reports: “I also allow the boy [...] to proceed by trial-and-error, to tinker, possibly without much reasoning. Somehow heuristically.”

Finally, although all teachers agree on the need of fostering cooperation among kids and pupils, they show contrasting opinions as to the actual implementation of pedagogical strategies such as pair-programming or the like.

“I read the results of some research according to which the children perform better if they work in group in front of a single iPad. I totally disagree about this. [...] Collaborative learning must be a choice as well as an achievement. That is, if I have to work with others, and I must be in a group with others, [...] I may do everything myself or [...] leave it all to the others. If I have already made my own experiences, I have something to say, then I can choose to join others and share my knowledge, my skills with them” (Alessandro).

“Usually the children do these activities in pairs, or in larger groups of 4–5 people. A child is never working alone to develop a program, to figure out an algorithm. Usually we apply cooperative learning” (Sonia).

## Assessment

The teachers mention a range of possible assessment strategies, which are summarized in table 15, and their effort to view the implications of computing education (at the considered level of instruction) from a more abstract educational perspective seems interesting to consider.

Relative to the primary school, the observations span several elements, including some aspects of the pupil’s behavior: “Assessment is always global, not just of the final product. You take into account all aspects, at least in elementary school” (Sonia). Or: “The assessment is not about what they produce, but about what is their way of behaving in different

situations” (Roberto).

“If I have to assess a child’s learning about programming, I have to know whether and how often he makes debugging. [...] For example, if a program doesn’t work, does he drop it and restart anew? Or does he apply some techniques, some strategies in order to try to find the errors? [...] Does he usually borrow pieces of code from other projects in order to develop his own projects? This is a usual [helpful] practice today” (Alessandro).

In the middle school, on the other hand, the assessment tends to be more formal and to address technical features, even for an open-ended task: “I assess the pupils on the final project, for example. That is by using a structured evaluation grid. For the final project I use an evaluation grid, that I also give them for self-assessment” (Francesco).

There are also attempts to evaluate students’ ability to decompose a problem into smaller parts: “You assign a problem that has been discussed, that has already been broken down, and you can see if the student is able to do the same thing again. And then you assign a problem that may look completely different to him, but such that the underlying algorithm is actually similar... But I would assess precisely his ability to break it down” (Martina). Maybe by proceeding in the opposite direction, and asking students: “Try to envisage a problem whose solution can be represented by this structure” (Martina).

Finally, an example of summative assessment of debugging skills: “Debugging can be assessed. Just give him a simple little program, maybe of 4, 6, 20 lines of code, and see how they behave. Maybe one of the tasks is straightforward to do on paper; then something that requires a couple of additional steps; and in the third case, instead, the task is more complex because, maybe, you have to stop the program at different points, to split it up...” (Martina).

## 8. RESULTS: BEBRAS TASKS ANALYSIS

### CT concepts classification

Table 16 shows the distribution of CT concepts in the 2010, 2011, 2012, 2013, and 2014 Bebras tasks. Note that any individual task could be coded using more than one CT term so that the percentages total to more than 100.

For the purposes of this report we are interested in the tasks assigned to lower grades, so in Table 17 we show the CT classification for tasks in levels 0 through II.

The relative importance of the various CT concepts in each year can be seen in the charts in Figure 2.

Since there were many terms that occurred together, for example algorithms and data representation, it was useful to consider groups of CT categories. To capture that information all possible tuples of categorizations were considered. The following lists show all of the possible tuples organized by complexity.

#### Pairs:

- algorithms, abstraction
- algorithms, data analysis
- algorithms, data representation
- algorithms, parallelization
- algorithms, problem decomposition



Name	Alessandro	Roberto	Sonia	Francesco	Lorenzo	Martina	Maurizio	Giuseppe	
Age group taught	6–11	6–11	6–11	6–14	11–14	11–14	8–19	(6–19)	Total
Observation (process, result, product)	Y	Y	Y		Y	Y	Y		6
Questioning (teacher's/peers' questions)	Y	Y			Y		Y		4
Questionnaire/quiz/test	Y					Y	Y		3
Structured task			Y	Y		Y			3
Open-ended task (individual/group work)				Y			Y		2
Contest				Y			Y		2
Report (project/lab)				Y					1
Problem-solving test (transdisciplinary)								Y	1
Code		Y							1
Giving buggy code						Y			1

Table 15: Teachers' assessment strategies (Italy).

CT term	2014	%	2013	%	2012	%	2011	%	2010	%
abstraction	6	5%	27	18%	37	30%	26	21%	11	8%
algorithms	99	77%	118	79%	87	70%	75	60%	59	42%
data analysis	6	5%	4	3%	3	2%	7	6%	8	6%
data collection	1	< 1%	0	0%	0	0%	0	0%	2	1%
data representation	70	54%	46	31%	33	27%	33	26%	71	51%
parallelization	2	2%	2	1%	2	2%	2	2%	0	0%
problem decomposition	7	5%	3	2%	0	0%	3	2%	8	6%
simulation	7	5%	18	12%	3	2%	15	12%	6	4%
literacy	1	<1%	3	2%	6	5%	17	14%	15	11%
<b>Total tasks</b>	129		150		124		126		139	

Table 16: Distribution of CT concepts in the 2010 – 2014 Bebras tasks.

CT term	2014	%	2013	%	2012	%	2011	%	2010	%
abstraction	3	3%	20	17%	20	24%	18	18%	6	9%
algorithms	77	76%	96	80%	59	70%	57	58%	29	44%
data analysis	5	5%	4	3%	3	4%	5	5%	2	3%
data collection	1	<1%	0	0%	0	0%	0	0%	1	2%
data representation	56	55%	38	32%	19	23%	26	26%	35	54%
parallelization	2	2%	2	2%	0	0%	1	1%	0	0%
problem decomposition	4	4%	1	<1%	0	0%	2	2%	4	6%
simulation	5	5%	17	14%	2	2%	14	14%	2	3%
literacy	0	0%	2	2%	6	7%	14	14%	6	9%
<b>Total tasks</b>	101		120		84		99		65	

Table 17: Distribution of CT concepts in the 2010 – 2014 Bebras tasks, Levels 0 – II only.

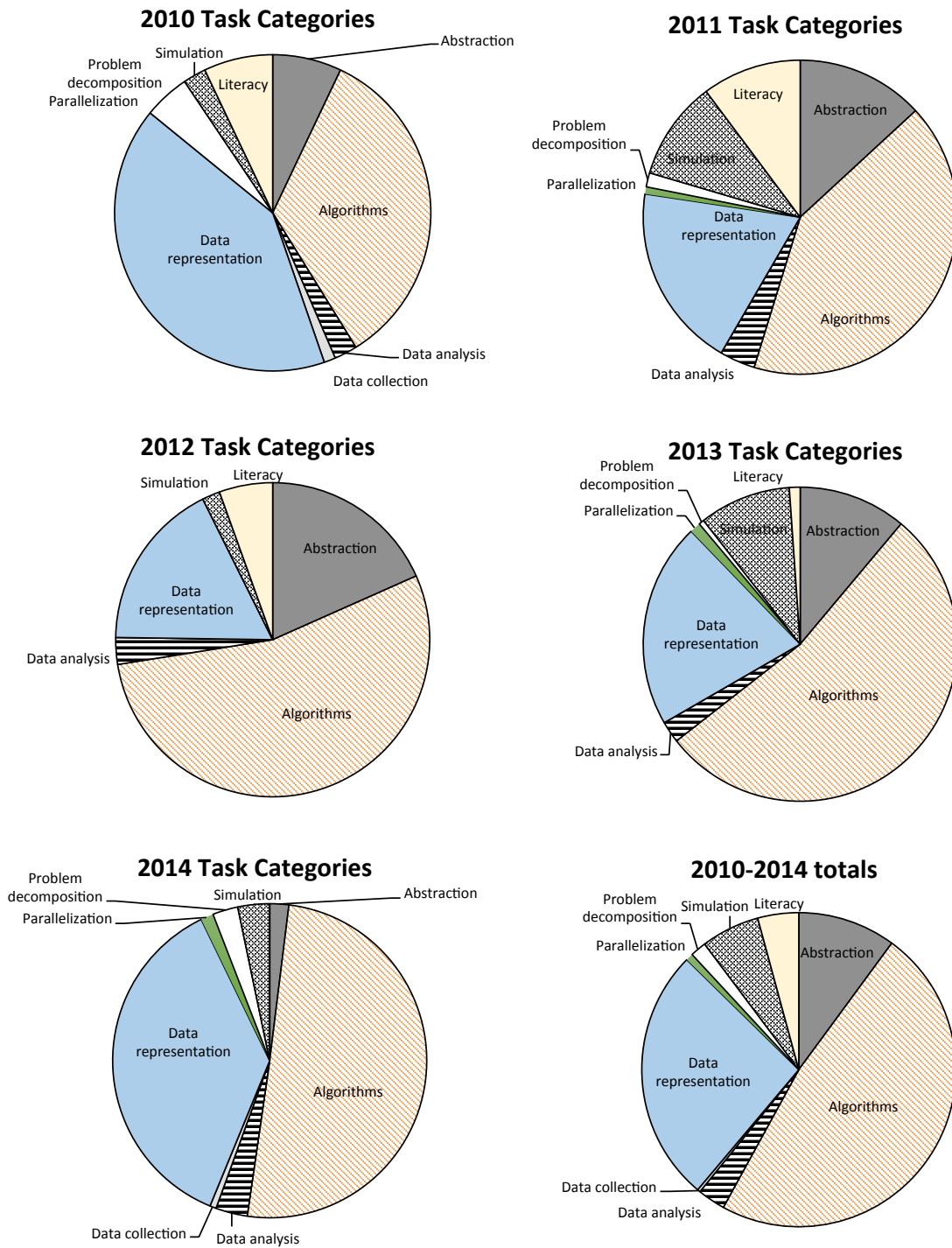
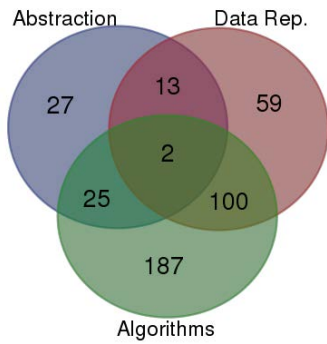


Figure 2: Distributions of types of CT for the earlier (0–II) school/age levels by year.



**Figure 3: Overlap of CT term for the earlier (0–II) school/age levels for all four years.**

- algorithms, simulation
- abstraction, data representation
- data analysis, data representation
- data analysis, problem decomposition
- data collection, data representation
- data representation, problem decomposition
- data representation, simulation

#### Triples:

- algorithms, data analysis, problem decomposition
- algorithms, data representation, abstraction
- algorithms, data representation, simulation
- algorithms, problem decomposition, simulation

Table 18 shows the differences in distributions of groups of CT tasks by year for the earlier levels (0 – II). There were many tuples that were infrequent, so any tuple that constituted less than 4% of the data in all years considered was discarded. Put another way, the only rows that are displayed are those that included at least one year that had the indicated tuple in at least 4% of the data. Figure 3 shows the intersection between the three top categories for the K-9 level (0-II) tasks of all four years. We should note that many tasks describe navigational problems, i.e. find a path in a maze, or the shortest way to reach a given point, which most students will find familiar in real life. Hence, this is reflected in the high frequency (100 tasks over 4 years) that have both Algorithms and Data representation.

### Question structure classification

All of the Bebras tasks in years 2010, 2011, 2012, 2013, and 2014 that had been labeled with the CT concept of algorithms were classified for problem structure. Table 19 shows the problem classification for all years, including all levels (0 – IV).

The bar graph in figure 4 shows the distribution of the types of algorithms questions found in the 2010, 2011, 2012, 2013, and 2014 Bebras contests. Only the younger groups (0–II) were considered since that is the focus of this report.

## 9. CONCLUSION AND DISCUSSION

The analytic part of our report focused on the following research questions:

1. Which concepts and ideas are present in K–9 curriculum documents?
2. Which concepts and ideas are taught in practice? Which assessment practices are used?
3. Which concepts are assessed in Bebras tasks? How can the assessment format of these tasks be characterized?

As to **Question 1**, the following patterns emerge from the analysis of the national recommendations and guidelines. From a global perspective, there is a significant difference in broadness, with the CSTA model at one extreme, covering a variety of topics, and the Italian informal guidelines at the other extreme, mainly focusing on few somewhat “traditional” areas, namely algorithms, programming, and their relationships with maths and data.

The CAS curriculum, on the other hand, is characterized by an emphasis on technical concerns, specifically in the areas of programming, engineering (proceduralization of tasks), architectures and networking.

Algorithms represent a significant concern in all considered documents. However, whereas all documents mention the general ideas about algorithms, there is considerable difference in the number and variety of suggested examples.

Programming, overall, is given a similar relative weight in terms of reported items. The CAS recommendations appear to stress the technical aspects of programming more than others.

Societal issues are most prominent in the CSTA model, whereas security is hardly considered in all documents.

The concept classification procedure turned out to be quite useful to analyze and compare curriculum documents written in a variety of styles. It will be interesting to apply our method to other curriculum documents. The coding was done by three researchers. Some parts were coded by two researchers independently, who later compared their classifications. These comparisons showed a high inter-coder agreement. In a follow-up analysis we intend to investigate reliability in a more formal way.

The findings of our exploratory study with respect to **Question 2** suggest that, at least in England, the intended curriculum is becoming the implemented curriculum to a large extent. Teachers are able to select areas of algorithms and programming that they are teaching at an appropriate level.

Depending on subject knowledge, education and any experience working in the IT industry, teachers’ answers vary. We observed that it was necessary for a teacher to have a good content knowledge to be able to see the big picture of the whole of the computing curriculum and to see the direction the teacher was heading with their computing education. Some teachers recognize the importance of the subject in the future lives of their students rather than the importance of learning a particular concept in relation to the rest of the curriculum.

By the same token, some teachers cannot see beyond the level at which they are teaching because of their burgeoning content knowledge; others are able to see the boundary between what can be taught above and below the age of pupils they are teaching.

CT tuple	2014	%	2013	%	2012	%	2011	%	2010	%
(abstraction, algorithms)	1	1%	11	9%	7	8%	8	8%	0	0%
(abstraction, data representation)	2	2%	4	3%	0	0%	5	5%	2	3%
(algorithms, data representation)	37	37%	23	19%	12	14%	10	10%	13	20%
(algorithms, simulation)	0	0%	10	8%	1	1%	7	7%	1	2%

Table 18: Most common groupings of CT concepts in the 2010 – 2014 Bebras tasks, Levels 0 – II only.

Question structure	2014		2013		2012		2011		2010	
	0-IV	0-II	0-IV	0-II	0-IV	0-II	0-IV	0-II	0-IV	0-II
constraint	9	6	10	9	5	5	11	7	4	1
formula identification	2	1	3	2	0	0	0	0	4	2
optimization	10	8	17	12	10	9	6	6	7	3
procedures	5	4	3	2	10	5	0	0	5	2
verification	2	2	21	19	19	15	16	13	11	5
sequencing	9	7	4	3	3	3	4	4	0	0
ordering	2	1	1	0	2	1	0	0	0	0

Table 19: Question structure classifications for algorithms tasks in 2010–2014 for all levels and for (0-II) levels only.

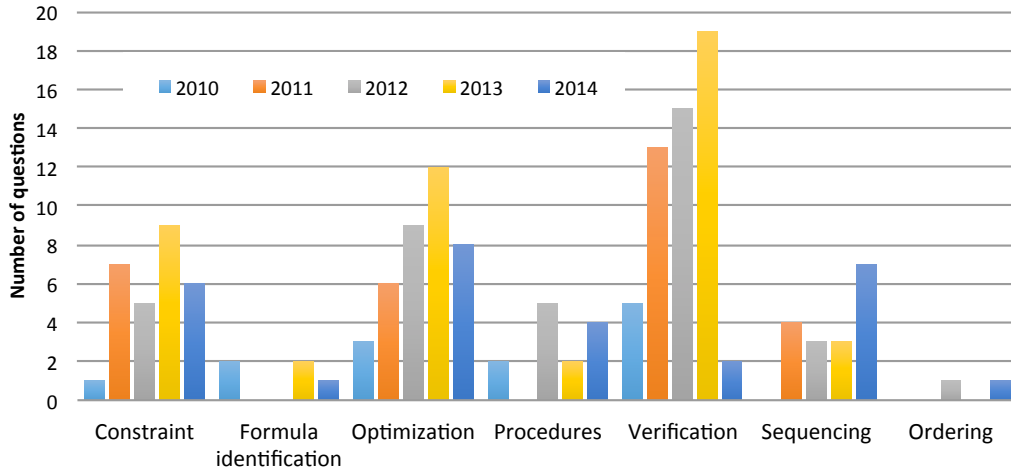


Figure 4: Distribution of the structure of algorithms questions found in the 2010 – 2014 Bebras contests.

A variety of assessment strategies are being used (e.g. observations, questioning and test), which are age appropriate. The teachers feel comfortable with these forms of assessment. For many of them it is more difficult to assess the understanding of algorithms than programming abilities. The older the students, the more formal assessment methods and tests get employed.

The fact that the Italian national recommendations are still quite vague might be an explanation for the variety of concepts taught by Italian teachers, besides the differences in the teachers' backgrounds. The main concern of teachers appears to be the potential of computing topics and abilities to attain general, trans-disciplinary educational objectives.

The small sample of teachers can be seen as a limitation of the study. The data elicited by the four CoRe questions is surprisingly rich, however, which provided us an in-depth view about the teachers' beliefs and reasoning underlying their classroom practice (cf. [2]). We intend to pursue this direction of analysis further. Moreover, we think it will be worthwhile extending this part of the research to investigate teachers' practice in other countries.

As to **Question 3**, the most common CT concepts in the Bebras tasks are algorithms. Questions classified using the term algorithms represented, e.g., 77% of all tasks and 76% of lower-level tasks in 2014. The next most common CT concept was data representation with 54% of all tasks and 55% of lower-level tasks in 2014. Abstraction and simulation were also popular concepts, although they were not seen as consistently across all years as the other two concepts. There were no consistent or noticeable differences between the CT classifications for all tasks versus lower-level tasks.

There was an interesting decline in the popularity of literacy-related tasks through the years analysed. Literacy tasks were common in the earlier years and became much less frequent in later years. In particular, 10.8% of all 2010 tasks, 13.5% of all 2011 tasks, 4.8% of all 2012 tasks, 2% of all 2013 tasks, and < 1 % of all 2014 tasks were classified as being related to literacy. We hypothesize that this is related to the stronger interest in CT skills in schools during the time period considered.

When combinations of CT terms are considered, the most common tuples involved abstraction, algorithms, and data representation. The most commonly paired terms were algorithms and data representation, in part because the representation of the data for a problem can have an impact on the algorithm approach used in a problem. Abstraction and algorithms, abstraction and data representation, and algorithms and simulation were other popular pairings, although the importance of each tuple varied a bit through the years. Part of the reason why simulation was somewhat inconsistently represented was related to the use of interactive exercises in the Bebras question sets. In some years these interactive questions were more common than in others, and interactive questions were more likely to be classified as simulations by the team members. Again, no large or consistent differences are visible between the classifications for all tasks versus the classifications for lower-level (0 – II) tasks.

We have constructed a classification for question types. Among the algorithms-related tasks verification questions were the most common in all years except for 2014. In 2014 the most common type of algorithms question was optimization, which was quite popular in other years ranking second for 2010, 2012, and 2013. Constraint questions were also

popular, ranking second for 2011, tied for third in 2012, and third in both 2013 and 2014. It was interesting to note that tasks classified as procedures were relatively uncommon except in 2012.

It makes some sense that verification questions are popular for a contest structured around multiple-choice questions. Providing participants with a description of a problem and then asking them to choose among possibilities for the correct answer or scenario is natural in that format. It's also easy to understand why optimization questions would be popular since many computing problems ask for the minimization or maximization of particular values. What is more surprising is the relatively uncommon use of procedures questions, given how important programming is in the later curricula in schools and universities. That the Bebras tasks do not emphasize this more suggests that the contest organizers may be focusing more broadly on computing concepts and trying to deemphasize programming-specific tasks.

Our findings regarding assessment practice showed that teachers find it difficult to assess students' understanding of the concept of algorithm. The predominant presence of algorithmic aspects in Bebras tasks might make this 'tasklet based assessment' interesting for K–9 teachers.

We expect that the Bebras community might also benefit from our analysis of tasks from previous contests. Indeed, the classification system might be useful to future task developers. Moreover, it would be interesting to investigate whether our task classification can be used to refine existing transnational comparative studies such as [26].

## Acknowledgements

Many thanks to Tim Steenvoorden for his help in analyzing the curriculum documents.

## 10. REFERENCES

- [1] L.W. Anderson and D.R. Krathwohl. *A taxonomy for learning, teaching, and assessing: A revision of Bloom's taxonomy of educational objectives*. Longman, New York, 2001.
- [2] E. Barendsen, V. Dagiene, M. Saeli, and C. Schulte. Eliciting computing science teachers' pck using the content representation format: Experiences and future directions. In *Proceedings of ISSEP*, pages 71–82, September, 22–24 2014.
- [3] E. Barendsen, P. Fisser, J. Krüger, and J. Tolboom. Herziening van het Nederlandse informaticacurriculum havo-vwo, 2014. Paper presented at ORD 2014, Groningen.
- [4] E. Barendsen and I. Henze. Teacher knowledge versus teacher practice: reflecting on classroom instruction and interaction through PCK-related observation. In *Proceedings of NARST*, 2012.
- [5] E. Baumgartner. Designing inquiry: Contextualizing teaching strategies in inquiry-based classrooms. In *Proceedings of the Annual Conference of the American Educational Research Association*, April, 22 1999.
- [6] Tim Bell, Jason Alexander, Isaac Freeman, and Mick Grimley. Computer Science Unplugged: School students doing real computing without computers. *The New Zealand Journal of Applied Computing and Information Technology*, 13(1):20–29, 2009.

- [7] Anders Berglund and Raymond Lister. Introductory programming and the didactic triangle. In *Proceedings of the Twelfth Australasian Conference on Computing Education - Volume 103*, ACE '10, pages 35–44, Darlinghurst, Australia, Australia, 2010. Australian Computer Society, Inc.
- [8] J. Biggs. Enhancing teaching through constructive alignment. *Higher Education*, 32:347–364, 1996.
- [9] J.B. Biggs and K.F. Collis. *Evaluating the Quality of Learning: The SOLO Taxonomy (Structure of the Observed Learning Outcome)*. Academic Press, 1982.
- [10] Russell Boyatt, Meurig Beynon, and Megan Beynon. Ghosts of programming past, present and yet to come. In Benedict du Boulay and Judith Good, editors, *Proceedings of the 25th Annual Workshop of the Psychology of Programming Interest Group – PPIG 2014*, pages 171–182, 2014.
- [11] K. Brennan and M. Resnick. New frameworks for studying and assessing the development of computational thinking. In *Proceedings of the 2012 annual meeting of the American Educational Research Association*, 2012.
- [12] British Educational Research Association. Ethical guidelines for Educational Research. Technical report, BERA, 2013.
- [13] Neil C. C. Brown, Sue Sentance, Tom Crick, and Simon Humphreys. Restart: The resurgence of computer science in uk schools. *Trans. Comput. Educ.*, 14(2):9:1–9:22, June 2014.
- [14] Neil Christopher Charles Brown, Michael Kölling, Tom Crick, Simon Peyton Jones, Simon Humphreys, and Sue Sentance. Bringing computer science back into schools: Lessons from the uk. In *Proceeding of the 44th ACM Technical Symposium on Computer Science Education*, SIGCSE '13, pages 269–274, New York, NY, USA, 2013. ACM.
- [15] S. Brown and D. McIntyre. *Making sense of teaching*. Open University Press, Buckingham, 1993.
- [16] L. Bucciarelli. *Designing engineers*. MIT Press, Cambridge, MA, 1994.
- [17] Quinn Burke. The markings of a new pencil: Introducing programming-as-writing in the middle school classroom. *Journal of Media Literacy Education*, 4(2):121–135, 2012.
- [18] Antonio Cartelli, Valentina Dagiene, and Gerald Futschek. Bebras contest and digital competence assessment: analysis of frameworks. *International Journal of Digital Literacy and Digital Competence*, 1(1):24–39, 2010.
- [19] Patrick J. Casey. Computer programming: A medium for teaching problem solving. *Computers in the Schools*, 13(1–2):41–51, July 1997.
- [20] Louis Cohen, Lawrence Manion, and Keith Morrison. *Research methods in education*. London, New York: Routledge, 2013.
- [21] Stephen Cooper, Lance C. Pérez, and Daphne Rainey. K–12 computational learning. *Commun. ACM*, 53:27–29, November 2010.
- [22] CSTA. <http://csta.acm.org/>, 2014.
- [23] V. Dagiene. Information technology contests – introduction to computer science in a attractive way. *Informatics in Education*, 5(1):37–46, 2006.
- [24] V. Dagiene and J. Skupiene. Learning by competitions: Olympiads in informatics as a tool for training high grade skills in programming. In T. Boyle, P. Oriogun, and A. Pakstas, editors, *Proceedings of the 2nd International Conference on Information Technology: Research and Education*, pages 79–83, Washington, DC, 2004. IEEE Computer Society.
- [25] Valentina Dagiene and Gerald Futschek. Bebras international contest on informatics and computer literacy: Criteria for good tasks. In *Proceedings of the 3rd International Conference on Informatics in Secondary Schools - Evolution and Perspectives: Informatics Education - Supporting Computational Thinking*, ISSEP '08 – LNCS 5090, pages 19–30, Berlin, Heidelberg, 2008. Springer-Verlag.
- [26] Valentina Dagiene, Linda Mannila, Timo Poranen, Lennart Rolandsson, and Pär Söderhjelm. Students' performance on programming-related tasks in an informatics contest in finland, sweden and lithuania. In *Proceedings of the 2014 conference on Innovation & technology in computer science education*, pages 153–158. ACM, 2014.
- [27] M. J. De Vries. Concept learning in technology education. *Journal of Technical Education (JOTED)*, 1(1):147–151, 2013.
- [28] A. M. Decker. *How Students Measure Up: An Assessment Instrument for Introductory Computer Science*. PhD thesis, University at Buffalo (SUNY), Buffalo, NY, 2007.
- [29] Fadi P. Deek, Starr Roxanne Hiltz, Howard Kimmel, and Naomi Rotter. Cognitive assessment of students' problem solving and program development skills. *Journal of Engineering Education*, 88(3):317–326, 1999.
- [30] Department for Education. National Curriculum for England: Computing programme of study. Technical report, Department for Education, 2013.
- [31] S. Doukakis, A. Psaltidou, A. Stavraki, N. Adamopoulos, P. Tsiotakis, and S. Stergou. Measuring the technological pedagogical content knowledge (tpack) of in-service teachers of computer science who teach algorithms and programming in upper secondary education. In K. Fernstrom, editor, *Readings in Technology and Education: Proceedings of ICICTE 2010*, pages 442–452, 2010.
- [32] W. Feurzeig, S. Papert, M. Bloom, R. Grant, and C. Solomon. Programming-languages as a conceptual framework for teaching mathematics. *SIGCUE Outlook*, 4(2):13–17, April 1970.
- [33] British Department for Education. Computing programmes of study: key stages 1 and 2. national curriculum in england, 2013. <http://www.computingsatschool.org.uk>.
- [34] Committee for the Workshops on Computational Thinking; National Research Council. *Report of a Workshop on The Scope and Nature of Computational Thinking*. The National Academies Press, 2010.
- [35] Committee for the Workshops on Computational Thinking; National Research Council. *Report of a Workshop on the Pedagogical Aspects of Computational Thinking*. The National Academies Press, 2011.

- [36] D. Fortus, R.C. Dershimier, J. Krajcik, R.W. Marx, and R. Mamlok-Naaman. Design-based science and student learning. *Journal of Research in Science Teaching*, 41(10):1081–1110, 2004.
- [37] Steve Furber. *Shut down or restart? The way forward for computing in UK schools*. London: The Royal Society, 2012.
- [38] Jens Gallenbacher. *Abenteuer Informatik*. Springer Spektrum, Heidelberg, 2012.
- [39] Gess-Newsome, J. et al. Impact of educative materials and transformative professional development on teachers’ PCK, practice, and student achievement. In *Proceedings of the Annual Meeting of the National Association for Research in Science Teaching*, pages 79–83, April 6 2011.
- [40] Graham R. Gibbs. *Analysing qualitative data*. Sage, 2007.
- [41] J. Goode and G. Chapman. Exploring Computer Science. <http://exploringscs.org>.
- [42] J.I. Goodlad. The scope of the curriculum field. In *Curriculum inquiry*, pages 17–41. New York: McGraw-Hill, 1979.
- [43] Nataša Grgurina, Erik Barendsen, Bert Zwaneveld, Klaas van Veen, and Idzard Stoker. Computational thinking skills in dutch secondary education: Exploring pedagogical content knowledge. In *Proceedings of the 14th Koli Calling International Conference on Computing Education Research*, Koli Calling ’14, pages 173–174, New York, NY, USA, 2014. ACM.
- [44] Shuchi Grover. Robotics and engineering for middle and high school students to develop computational thinking. Paper presented at the Annual Meeting of the American Educational Research Association, New Orleans, LA, 2011.
- [45] Shuchi Grover and Roy Pea. Computational thinking in k–12: A review of the state of the field. *Educational Researcher*, 42(1):38–43, 2013.
- [46] I. Henze, J.H. Van Driel, and N. Verloop. Development of experienced science teachers’ pedagogical content knowledge of models of the solar system and the universe. *International Journal of Science Education*, 30(10):1321–1342, 2008.
- [47] Chenglie Hu. Computational thinking: what it might mean and what we might do about it. In *Proceedings of the 16th annual joint conference on Innovation and technology in computer science education*, ITiCSE ’11, pages 223–227, New York, NY, USA, 2011. ACM.
- [48] Peter Hubwieser, Michal Armoni, Michail N. Giannakos, and Roland T. Mittermeir. Perspectives and visions of computer science education in primary and secondary (k–12) schools. *Transactions on Computing Education*, 14(2):7:1–7:9, 2014.
- [49] Peter Hubwieser, Marc Berges, Johannes Magenheimer, Niclas Schaper, Kathrin Bröker, Melanie Margaritis, Sigrid Schubert, and Laura Ohrndorf. Pedagogical content knowledge for computer science in german teacher education curricula. In *Proceedings of the 8th Workshop in Primary and Secondary Computing Education*, WiPSE ’13, pages 95–103, New York, NY, USA, 2013. ACM.
- [50] ISTE. <http://www.iste.org/>, 2014.
- [51] Yasmin B. Kafai and Quinn Burke. The social turn in k–12 programming: Moving from computational thinking to computational participation. In *Proceedings of the 44th ACM Technical Symposium on Computer Science Education*, SIGCSE ’13, pages 603–608. ACM, 2013.
- [52] KNAW. Digitale geletterdheid in het voortgezet onderwijs. Technical report, Koninklijke Nederlandse Akademie van Wetenschappen, 2012.
- [53] J.L. Kolodner. Case-based reasoning. In K.L. Sawyer, editor, *The Cambridge handbook of the learning sciences*, pages 225–242. Cambridge University Press, 2006.
- [54] H. Koppelman. Pedagogical content knowledge and educational cases in computer science: An exploration. In *Proceedings of the Informing Science & IT Education Joint Conference (InSITE)*, pages 125–133, Santa Rosa, CA, June 22–25 2008. Informing Science Institute.
- [55] J.S. Krajcik and P. Blumenfeld. Project-based learning. In K.L. Sawyer, editor, *The Cambridge handbook of the learning sciences*, pages 317–333. Cambridge University Press, 2006.
- [56] D. Midian Kurland, Roy D. Pea, Catherine Clement, and Ronald Mawby. A study of the development of programming ability and thinking skills in high school students. *J. of Educational Computing Research*, 2(4):429–458, 1986.
- [57] Irene Lee, Fred Martin, and Katie Apone. Integrating computational thinking across the k–8 curriculum. *ACM Inroads*, 5(4):64–71, December 2014.
- [58] L. Liukas and J. Mykkänen. Koodi2016 - ensiapua ohjelmoinnin opetukseen peruskoulussa, June 2014. <http://www.koodi2016.fi>.
- [59] J. Loughran, A. Berry, and P. Mulhall. *Understanding and Developing Science Teachers’ Pedagogical Content Knowledge*. Sense Publishers, Rotterdam, The Netherlands, 2006.
- [60] J. Loughran, P. Mulhall, and A. Berry. In search of pedagogical content knowledge in science: Developing ways of articulating and documenting professional practice. *Journal of Research in Science Teaching*, 41(4):370–391, 2004.
- [61] James J. Lu and George H.L. Fletcher. Thinking about computational thinking. In *Proceedings of the 40th ACM Technical Symposium on Computer Science Education*, pages 260–264. ACM, 2009.
- [62] S. Magnusson, J. Krajcik, and H. Borko. Nature, sources, and development of pedagogical content knowledge for science teaching. In J. Gess-Newsome and N. G. Lederman, editors, *Examining pedagogical content knowledge: The construct and its implications for science education*, pages 95–132. Kluwer, 1999.
- [63] Linda Mannila, Valentina Dagiene, Barbara Demo, Natasa Grgurina, Claudio Mirolo, Lennart Rolandsson, and Amber Settle. Computational thinking in k–9 education. In *Proceedings of the Working Group Reports of the 2014 on Innovation & Technology in Computer Science Education Conference*, ITiCSE-WGR ’14, pages 1–29, New York, NY, USA, 2014. ACM.
- [64] Jerry Mead, Simon Gray, John Hamer, Richard James,

- Juha Sorva, Caroline St. Clair, and Lynda Thomas. A cognitive approach to identifying measurable milestones for programming skill acquisition. In *Proc. of the 11th Conference on Innovation and Technology in Computer Science Education (ITiCSE '06)*, 2006.
- [65] Orni Meerbaum-Salant, Michal Armoni, and Mordechai (Moti) Ben-Ari. Learning computer science concepts with Scratch. In *Proceedings of the Sixth International Workshop on Computing Education Research, ICER '10*, pages 69–76, New York, NY, USA, 2010. ACM.
- [66] Roland Mittermeir, Ernestine Bischof, and Karin Hodnigg. Showing core-concepts of informatics to kids and their teachers. In *ISSEP 2010*, volume 5941 of *LNCS*, pages 143–154. Springer, 2010.
- [67] S. Park and J.K. (2012) Suh. Extended paper for PCK Summit. <http://pcksummit.bsos.org>, 2012.
- [68] Roy D. Pea and D. Midian Kurland. On the cognitive effects of learning computer programming. *New Ideas in Psychology*, 2(2):137–168, 1984.
- [69] Mitchel Resnick et al. Scratch: programming for all. *Communications of the ACM*, 52:60–67, 2009.
- [70] Ralf Romeike. What’s my challenge? the forgotten part of problem solving in computer science education. In *Proceedings of the 3rd International Conference on Informatics in Secondary Schools - Evolution and Perspectives: Informatics Education - Supporting Computational Thinking, ISSEP '08*, pages 122–133, Berlin, Heidelberg, 2008. Springer-Verlag.
- [71] M. Saeli. *Teaching programming for secondary school: a pedagogical content knowledge based approach*. PhD thesis, Eindhoven University of Technology, Eindhoven, The Netherlands, 2012.
- [72] D.A. Schön. *The reflective practitioner: How professionals think in action*. Basic Books, New York, US, 1983.
- [73] Carsten Schulte. Reflections on the role of programming in primary and secondary computing education. In *Proceedings of the 8th Workshop in Primary and Secondary Computing Education, WiPSE '13*, pages 17–24, New York, NY, USA, 2013. ACM.
- [74] Deborah Seehorn, editor. *K-12 Computer Science Standards – Revised 2011: The CSTA Standards Task Force*. ACM, October 2011. Deborah Seehorn, Chair; CSTA - Computer Science Teachers Association.
- [75] Judy Sheard, Angela Carbone, Raymond Lister, Beth Simon, Errol Thompson, and Jacqueline L. Whalley. Going SOLO to assess novice programmers. In *Proceedings of the 13th Annual Conference on Innovation and Technology in Computer Science Education, ITiCSE '08*, pages 209–213, New York, NY, USA, 2008. ACM.
- [76] Lee S. Shulman. Those who understand: Knowledge growth in teaching. *Educational Researcher*, 15(2):4–14, 1986.
- [77] Christopher W. Starr, Bill Manaris, and RoxAnn H. Stalvey. Bloom’s taxonomy revisited: specifying assessable learning objectives in computer science. In *Proceedings of the 39th SIGCSE technical symposium on Computer science education, SIGCSE '08*, pages 261–265. ACM, 2008.
- [78] T. Steenvoorden. Characterizing fundamental ideas in international computer science curricula. Master’s thesis, Radboud University, The Netherlands, 2015.
- [79] C. Taylor et al. Computer science concept inventories: past and future. *Computer Science Education*, 24(4):253–276, 2014.
- [80] Allison Elliott Tew and Mark Guzdial. Developing a validated assessment of fundamental cs1 concepts. In *Proceedings of the 41st ACM Technical Symposium on Computer Science Education, SIGCSE '10*, pages 97–101, New York, NY, USA, 2010. ACM.
- [81] A. Thijs, P. Fisser, and M. Van der Hoeven. *21ste eeuwse vaardigheden in het hettcurriculum van het funderend onderwijs*. Enschede: SLO, 2014.
- [82] Errol Thompson, Andrew Luxton-Reilly, Jacqueline L. Whalley, Minjie Hu, and Phil Robbins. Bloom’s taxonomy for CS assessment. In *Proceedings of the Tenth Conference on Australasian Computing Education - Volume 78, ACE '08*, pages 155–161, Darlinghurst, Australia, Australia, 2008. Australian Computer Society, Inc.
- [83] Allen Tucker, editor. *A Model Curriculum for K-12 Computer Science: Final Report of the ACM K-12 Task Force Curriculum Committee*. ACM, New York, NY, USA, October 2003. Allen Tucker, Chair; CSTA - Computer Science Teachers Association.
- [84] J.J.H. Van den Akker. Curriculum perspectives: An introduction. In J.J.H. Van den Akker, W. Kuiper, and U. Hameyer, editors, *Curriculum landscapes and trends*, pages 31–10. Springer, 2003.
- [85] Annette Vee. Understanding computer programming as a literacy. *Literacy in Composition Studies*, 1(2):42–64, 2013.
- [86] K.B. Wendell and H.-S. Lee. Elementary students learning of materials science practices through instruction based on engineering design tasks. *Journal of Science Education and Technology*, 19(6):580–601, 2010.
- [87] Linda Werner, Jill Denner, Shannon Campe, and Damon Chizuru Kawamoto. The fairy performance assessment: Measuring computational thinking in middle school. In *Proceedings of the 43rd ACM Technical Symposium on Computer Science Education*, pages 215–220. ACM, 2012.
- [88] Jacqueline Whalley and Raymond Lister. The bracelet 2009.1 (wellington) specification. In Margaret Hamilton and Tony Clear, editors, *Eleventh Australasian Computing Education Conference (ACE 2009)*, volume 95 of *CRPIT*, pages 9–18. Australian Computer Society, Inc. (ACS), 2009.
- [89] Jeannette M Wing. Computational thinking. *Communications of the ACM*, 49(3):33–35, 2006.
- [90] Jeannette M. Wing. Computational thinking: What and why? *The Link Magazine*, 2011.
- [91] D. Wongsopawiro. *Examining science teachers’ pedagogical content knowledge in the context of a professional development program*. PhD thesis, Leiden University, Leiden, The Netherlands, 2012.